DEPARTMENT OF VETERINARY ANATOMY

Faculty Profile

Sr	Name	Designati	Email:	Mobile	Joining	Qualifica	Experie	Resea
NT		on			year	tion	nce	rch
N o.							(Year)	paper s
1	Dr. Vishnudeo Kumar	Associate Professor and Head	vishnuvet79@gmail .com	8758869 439	2011 (JAU)	Ph.D.	13	35
2	Dr. Anil Sharma	Assistant Professor	Dranilsharma82@g mail.com	9558737 720	2012 (JAU)	Ph.D.	10	32

About the Department

The Department of Veterinary Anatomy was established since the inception of College of Veterinary Science and Animal Husbandry, Junagadh in the year 2008. The department is functioning under the administration of it with the objectives to teach anatomy of domestic animals and birds to undergraduate and postgraduate students. To impart training for field veterinarians/ clinicians to refresh their anatomicalknowledge and provide hands on training which can be applied in clinical diagnosis, physical examination and surgical procedures. Toprovide qualified human resource in the field of Veterinary Anatomy, Histology and Embryology. The department progressed steadily by delivering the quality education to undergraduate and post-graduate students. The department extends the expertise to provide the education to students of Diploma in A.H., Junagadh. The modern equipment and other facilities are available in the department. The department is having osteology and arthrology lab., histology and embryology lab., tissue preparation lab., a large dissection hall, educational museum containing sufficient number of specimens and a post graduate research lab. with modern instrumentation facility to work in the field of histology, histochemistry, histoenzymology and immunohistochemistry, scanning electron microscopy. In addition the department developed the various modern techniques for the preparation teaching models such as plastination, corrosion cast and pneumatic dry specimen techniques and prepared many samples by this methods. As the part of academic activities, the department published practical/laboratory

manual for all the course of veterinary anatomy, also published 4 books/ book chapter, one training manuals and many scientific research articles and popular articles.

Research Area

- 1. Gross anatomy
- 2. Histology
- 3. Histochemistry
- 4. Histoenzymology
- 5. Immunohistochemistry
- 6. Embryology
- 7. Electron microscopy

Project Detail -

The following Research project approved by ZREAC and AGRESCO was completed -

Sr. No.	Title of Research Programme	Status
1	Histomorphometry & Histochemical observations on theovaries of Jaffrabadi buffaloes in different season of year	Completed
2	Study on Postnatal Development of Adrenal Gland in Gohilwadi Goat (Capra hircus).	Completed

Recommendations (Scientific):

Sr. No.	Recommendations	Year of Approval
1	In Jaffarabadi buffalo, based on biometrical and micrometrical observations, higher functional activities of ovaries are observed in winter season.	2014-15
2	Adrenal gland of day old Gohilwadi kid has definite cortex and medulla, while adult adrenal exhibits the structures of typical zones of cortex and medulla. Width of definite cortex increases, while that of foetal zone decreases with increasing age.	2015-16

Achievements and List of Research Publications

Awards/ Medals Received by the Faculty/ Students

- 1. Best Poster Presentation Award (First Position) by IAAVR (2011) Dr. Vishnudeo kumar.
- 2. Medal and Award for Best Oral paper Presentation in ultrastructure by IAVA (2019) –

Dr. Vishnudeo Kumar

Other achievements

- Developed the facility for Plastination, Corrosion cast and pneumatic dried specimen techniques for preparation of advanced teaching models.
- A book on short questions for U.G. and P.G. students has been published.
- Power Point Presentations have been prepared for all units of UG and P.G. courses
- Class notes for all courses are available with faculty members
- Practical manuals of all courses have been prepared.

List of Recent Research Publications (2019-20)

- 1. Vishnudeo Kumar and Anil Sharma (2019). Gross and Histological Observations on Adrenal Gland of Pig. Indian Journal of Veterinary Anatomy. 31(2). 117-118.
- 2. A. Sharma, Y. L. Vyas, P. H. Tank, Vishnudeo Kumar and V. K. Singh (2019). Gross morphometric study on pineal and pituitary glands of Jaffarabadi buffalo during different seasons of the year. Indian Journal of Veterinary Anatomy. 31(2). 103-105.
- 3. Vishnudeo Kumar, R. S. Sethi and O. Singh (2019). Histogenesis of Definite Cortex in Adrenal Gland during Postnatal Development in Buffalo. Indian Journal of Veterinary Anatomy. 31(2). 88-90.
- 4. Sharma Anil, Vyas Y. L., Vishnudeo Kumar, Tank P. H. and S. H. Talekar (2020) Gross Morphometric Studies on Thyroid and Adrenal Glands of Jaffarabadi Buffalo during Different Seasons of the Year. Indian Journal of Veterinary Anatomy. 32(1). 19-22.
- 5. Vishnudeo Kumar, R. S. Sethi and O. Singh (2021). Histological Study on the Fibrous Architecture of the Adrenal Gland during Postnatal Development in Buffalo. The Indian Journal of Veterinary Sciences and Biotechnology. 17(1): 59-62.

Activities/Trainings/Seminars/Workshops organized by Department

1. A five days vocational Training on "Alternative scientific modalities to improve the learning skills in Veterinary Anatomy" was organized by the Department of Veterinary

Anatomy, College of Veterinary Science and A. H., Junagadh Agricultural University, Junagadh on 21st to 25th January, 2020 under the aegis of Institutional Development Plan, ICAR.

Information of Courses offered Under-graduate Programme (As per VCI MSVE, 2016)

Course Title	Credit
Veterinary Anatomy	4+3
Theory	
Unit 1: General osteology, anthology and myology	
Unit 2: Fore limb	
Unit 3: Head and neck	
Unit 4: Thorax	
Unit 5: Abdomen	
Unit 6: Hind limb and pelvis	
Unit 7: Cytology	
Unit 8: Embryology	
Practical	
Unit 1: General osteology, anthology and myology	
Unit 2: Fore limb	
Unit 3: Head and neck	
Unit 4: Thorax	
Unit 5: Abdomen	
Unit 6: Hind limb and pelvis	
Unit 7: Microscopy and micrometry, (histology)	
Unit 8: Embryology	

Post-graduate Programme

Sr.	Course no.	Course Title	Credits
no.			
1	VAN -601	Comparative osteology and arthrology	1+2
2	VAN -602	Comparative splanchnology	2+2
3	VAN -603	Myology, angiology, neurology andaesthesiology of ox	1+3
4	VAN -604	Gross anatomical techniques	0+2
5	VAN -605	Theory and practice of histological andhistochemical techniques	1+2
6	VAN -606	General histology and ultrastructure	3+1
7	VAN -607	Systemic histology and ultrastructure	3+1
8	VAN -608	Developmental Anatomy	3+1
9	VAN -691	Master's Seminar	1+0

10	VAN -699	Master's Research	20
11	VAN-701	Myology, angiology, neurology and aesthesiology of equine,	
		canine and porcine	
12	VAN-702	Principles and applications of biomechanics	2+0
13	VAN-703	Avian anatomy	1+2
14	VAN-704	Neuroanatomy	3+1
15	VAN-705	Endocrine anatomy	2+1
16	VAN-706	Theory and applications of electron microscope	2+1
17	VAN-707	Histoenzymology and immunocytochemistry	2+1
18	VAN-708	Applied embryology and teratology	1+2
19	VAN-709	Functional veterinary anatomy	2+0
20	VAN-710	Gross anatomy of laboratory animals	1+1
21	VAN-790	Special problem	0+2
22	VAN-791	Doctoral seminar i	1+0
23	VAN-792	Doctoral seminar ii	1+0
24	VAN-799	Doctoral research	45

Photo gallery Media gallery







Motivational remarks by, Dr. Arvind Kotecha, Chief Guest

Felicitation of Dr. K. N. Vyas after his Lecture





Hands-on Training on Wild body programme by Dr. P.V.S. Kishore

Hands-on Training on Immunohistochemistry Dr. R. S. Sethi





Lecture given by Dr. S. A. Gaikwad on Taxidermy

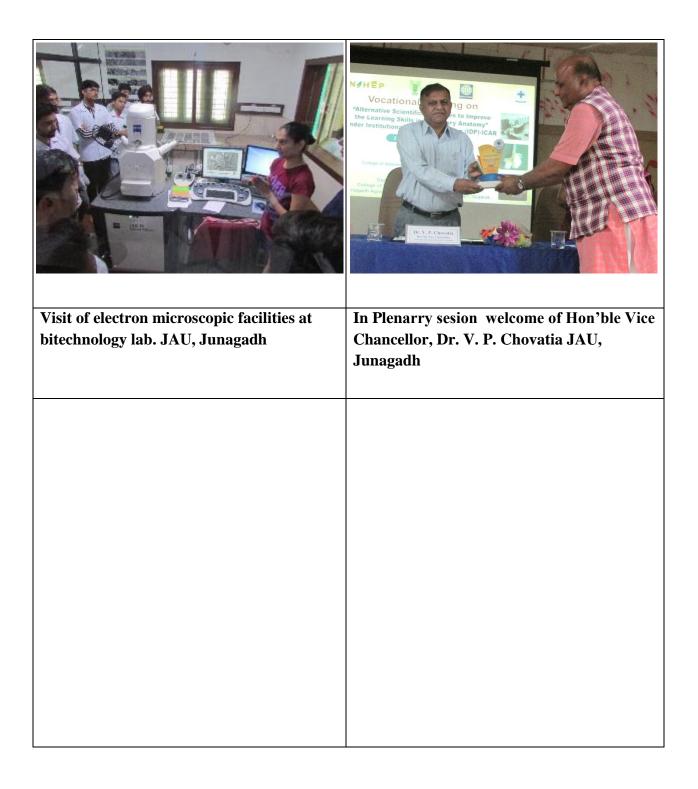
Hands-on Training on Plastination Dr. S. Chaurasia





Hands-on Training on Dr. S. A. Gaikwad on Corrosion cast

Hands-on Training on Dr. S. A. Gaikwad on Fish moulding



Photographs of Laboratories



Museum



Osteology & Arthrology Lab.



Histology & Embryology Lab.



Dissection Hall

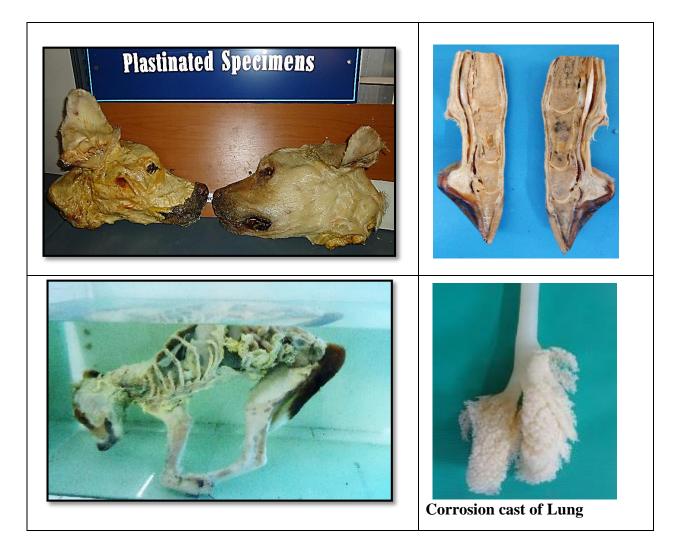


Tissue Preparation Lab.



P. G. Lab.

Teaching models



Contacts Us:

Dr. Vishnudeo Kumar,

Associate Professor and Head

Department of Veterinary Anatomy,

College of Veterinary Science and AH, Junagadh - 2001

Phone: 0285 – 2670722 (547)

Mobile: 8758869439

E-mail: vishnuvet79@gmail.com

DEPARTMENT OF VETERINARY PHYSIOLOGY AND BIOCHEMISTRY

Faculty position:

S r. N o.	Name and	Designation	E-mail	Contact	Joining	Qualifica tion	Experie nce (in Years)	
1	Kumar	Associate Professor & Head	drarunvet@gm ail.com	9727743 994	Assistant professor: 2009Asso ciate professor: 2018	`	16	35
	Dr. Ramesh J. Padodara	Assistant Professor	rameshpadodar a3@gmail.com		2009	Ph. D. (Vet. Physiolog y)	12	37
	Dr. Vivek Kumar Singh	Assistant Professor	drvivek_bioch em@yahoo.co m	8306857 587	2012	Ph. D. (Anim. Biochemi stry)	9	37
		Assistant Professor	arjunodedra81 @gmail.com	8128527 781	2015	M. V. Sc. (Vet. Biochemi stry)	6	18
5	Dr. Amrita A. Vasava	Assistant Professor	amritavasava@ yahoo.in	9924454 777	2016	M. V. Sc. (Vet. Biochemi stry)	5	13

About the Department:

Department of Physiology and Biochemistry started functioning in 2009 has been working in the area of teaching, research and extension education since establishment of College of Veterinary Science & A.H., JAU, Junagadh with objectives to impart quality education and strengthen research in Veterinary Physiology and Biochemistry, Teaching of under-graduate & post-graduate students and to promote the advancement of learning and research in Veterinary Physiology and Biochemistry. Presently, Department is active in teaching of the U.G. students in the subject of Physiology and Biochemistry with five different courses namely (1) Veterinary Physiology, (2) Veterinary Biochemistry (3) Animal Biotechnology (4) Veterinary Clinical Biochemistry & Laboratory Diagnosis–I Veterinary Clinical Biochemistry & Laboratory Diagnosis-II. Additionally, arrangement for the visit of students to semen collection center and meteorology observatory of JAU is also carried out to impart the practical knowledge about

various activities carried out in respective units. Department is also engaged in M.V.Sc and Ph.D. teaching offering 24 courses. Analysis of clinical samples from TVCC and other agencies of government are also carried out in the Department. Department is actively involved in Polytechnic in AH teaching conducting one course namely Introductory Animal Physiology. Departmental laboratories are well equipped with latest instruments and audio-visual aids. The department offers specialization in Veterinary Physiology and Veterinary Biochemistry with diagnostics, clinical Biochemistry, Environmental Physiology, Semen Biology, Infertility Profiling, Endocrinology, Ketosis Experimental Physiology, Mastitis Biochemical Studies, Reproductive Physiology, Bubaline/ Caprine stem cell research, Digestive Physiology. Important Instrumental facilities available in Department include ELISA Reader, ELISA Washer, Gradient PCR, Auto Hemato-analyser, Gel Documentation System, Refrigerated high speed centrifuge, Gel Electrophoresis, Double Distillation plant and Laminar Flow cabinet.

Research area:

- 1. Stem Cell Research
- 2. Reproduction Physiology and Endocrinology
- 3. Digestive Physiology and Metagenomics
- 4. Environmental Physiology
- 5. Metabolic Biochemistry
- 6. Reproductive Biochemistry

Research project completed:

	. The of Research Frogramme			
1	Assessment of Blood cells' Immunocompetence around Parturition in Gir cows and Jaffarabadi buffaloes	Completed		
2	Hemato-biochemical profiles of Kathiawari horses in and around Junagadh			
3	Hematological and Biochemical aspects associated with hemoprotozoan infection in cows, buffaloes and horses	Completed		

Recommendations (Scientific):

- 1. During the peripartum period phagocytic activity and lymphocyte proliferation response are lower in Gir cows compared to Jaffarabadi buffaloes.
- 2. Major hematological and biochemical indices of Kathiawari breed of Indian horses are comparable with other breeds of horse whereas within Kathiawari breed total granulocyte% and MCHC (g/dl) is found higher in female than male and lymphocyte% found higher in male than the female horse.

3. Hemoprotozoan infection in cows, buffaloes, and horses causes anemia with a significant increase in serum AST & ALT levels as well as a significant change in SOD & MDA levels indicating oxidative stress and oxidative damage.

Achievements:

Sr. No.	Name of the Students /Faculty	Year	Name of Awards	Place/Institute
1	Dr. V. K. Singh	2018		Indian Society for Veterinary Surgery, Hisar

Programmes Organized:

Sr. No.	Name of the Programme Organized	Date	Sponsoring Agency
1	National Training on "Latest Advancement In Upstream Reproductive Physiological Techniques"	16-18 September 2019	IDP- NAHEP, JAU, Junagadh (Gujarat)
2	West zone SAPI Quiz Competition	30 January 2020	JAU, Junagadh (Gujarat)
3	Online Vocational Training on "Immunological Advancements in Male and Female fertility" in Collaboration with Dept. of Vet. Gynaecology and Obstetrics	1-5 September	IDP- NAHEP, JAU, Junagadh (Gujarat)
4	Online Vocational Training on "Advancements in Physiological Function Tests in Domestic Animals and Pets"		IDP- NAHEP, JAU, Junagadh (Gujarat)
5.	Online Lecture by Dr. Lenin Bhatt (Senior veterinary Officer, State Disease Diagnostic Centre, Department of Animal husbandry, Jaipur (Rajasthan) entitled, "Advance diagnostic techniques & status of important Zoonotic Diseases"	09 April, 2020	IDP- NAHEP, JAU, Junagadh (Gujarat)
6.	Online Lecture by Dr. Motilal Madan (Ex. Vice- chancellor, DUVASU, Mathura (UP) entitled, "Endocrine Control Of Reproductive Cycle"	10 April, 2020	IDP- NAHEP, JAU, Junagadh (Gujarat)
7.	Online Lecture by Dr. A. K. Gahlot (Ex. Vice chancellor, RAJUVAS, Bikaner (Rajasthan) entitled, "Contribution of Veterinary Science and Animal Husbandry to National Economy and Future Scope of Veterinary Science"	11 April, 2020	IDP- NAHEP, JAU, Junagadh (Gujarat)
8.	Online Lecture by Dr. Ninan Jacob (Professor and	06 May, 2020	IDP- NAHEP,

	Head, Department of Veterinary Physiology, Rajiv Gandhi Institute of Veterinary Education and Research, Kurumbapet, Puducherry) entitled, "Effect of Climate on Animal Production"		JAU, Junagadh (Gujarat)
9.	Online Lecture by Dr. Bharti Jain (Practicing Advocate and Patent Agent, Noida, Delhi) entitled, "Role of Intellectual Property Rights in Academic and Research Institutions with Specific Focus on Veterinary Sciences"	21 October, 2020	IDP- NAHEP, JAU, Junagadh (Gujarat)
10.	Online Lecture by Dr. Vaishali Ahuja (German Language Trainer/ Translator CRB Tech, Pune (Maharashtra) entitled, "Introduction of German language and its importance in the Veterinary Profession"	27 October, 2020	IDP- NAHEP, JAU, Junagadh (Gujarat)
11.	Online Lecture by Dr. Varun Ahuja (Senior Scientist, Drug safety Assessment, Novel Drug Discovery & Development, Lupin LTD., Pune) entitled, "Opportunities for Veterinarians in Corporate sector and Abroad"	02 November, 2020	IDP- NAHEP, JAU, Junagadh (Gujarat)

1. National Training on "Latest Advancement in Upstream Reproductive Physiological Techniques"

Three Days National Training program on "Latest Advancement in Upstream Reproductive Physiological Techniques" was organized by the Department of Veterinary Physiology & Biochemistry at College of Veterinary Science and Animal Husbandry, Junagadh Agricultural University, Junagadh under the Institutional Development Plan from 16th to 18th September, 2019. Dr. A. K. Sharma, Associate Professor and Head, Department of Veterinary Physiology & Biochemistry, COVSAH, JAU, Junagadh was the organizing secretary. Around 150 delegates and students from the host institute, other colleges of JAU, teachers, and faculty participated in the event which mainly focused on recent advances related to reproductive Physiological techniques in animal sciences. The three days program was divided into three technical sessions and the first two days in afternoon session hands-on training. Speakers were invited from National level institutes and universities to deliver talks on the relevant subject. Dr. S. K. Dabas, Principal Scientist, CIRC, Meerut, UP delivered a talk on "Oocyte collection techniques, Induction of ovulation and Embryo Transfer". Dr. S. P. Nema, Professor and Head, Department of Veterinary Gynaecology & Obstetrics, COVSAH, Nanaji Deshmukh Veterinary Science University, Mhow, MP presented his lecture on "Functional Infertility in Bovines". Dr. K. B. Vala, Associate Professor & Head, Department of Veterinary Gynaecology & Obstetrics, COVSAH, JAU, Junagadh demonstrated buffalo genitalia with differences in other species followed by Dr. K. H. Parmar, Assistant Professor, Department of Veterinary Gynaecology & Obstetrics, COVSAH, JAU, Junagadh described the various oocyte collection techniques from ovaries. Dr. A. K. Sharma, Associate Professor & Head, Department of Veterinary Physiology & Biochemistry, COVSAH, JAU, Junagadh demonstrated In Vitro Maturation (IVM) technique from buffalo oocyte with its application in animals. The second day of the training session started with the visit to cattle breeding farm and a practical session at the semen station and how

the semen is collected and evaluated taken by **Dr. G. B. Solanki**, Assistant Professor, CBF and **Dr. S. S. Parikh**, Assistant Professor, CBF. **Dr. P. G. Koringa**, Assistant Professor, Department of Animal Biotechnology, College of Veterinary Sci. & A.H., AAU, Anand delivered a lecture on "Semen sexing". **Dr. Dilip Swain**, Assistant Professor, Department of Veterinary Physiology, COVSAH, DUVASU, Mathura, UP delivered the lecture on "Advanced semen evaluation techniques". **Dr. A. K. Sharma**, Associate Professor & Head, Department of Veterinary Physiology & Biochemistry, College of Veterinary Science & A.H., JAU, Junagadh delivered the technical presentation on "Recent advancement in In-vitro maturation (IVM) technologies in domestic animals". **Dr. V. S. Chauhan**, Senior Scientist, P & C Division, ICAR-IVRI, Izatnagar, Bareilly, UP put on technical presentation on "Future of reproductive physiological techniques with a focus on India".

2. Zonal (West) Level "Veterinary Physiology Quiz Competition - 2020"

Zonal (West) Level Veterinary Physiology Quiz Competition - 2020 FOR the EDU-EXCEL Madan trophy was organized by the Department of Veterinary Physiology & Biochemistry at College of Veterinary Science and Animal Husbandry, Junagadh Agricultural University, Junagadh on 30th January 2020. Dr. A. K. Sharma, Associate Professor and Head, Department of Veterinary Physiology & Biochemistry, COVSAH, JAU, Junagadh organized the event along with the faculty members DR. R. J. Padodara, Dr. V. K. Singh, Dr. A. B. Odedara and Dr. A. A. vasava. Total nine colleges participated in the quiz competition from different places like Post Graduate Institute of Veterinary Education And Research (PGIVER), Jaipur, Rajasthan; College of Veterinary Science & A.H., Anjora, Durg, Chhattisgarh; Arawali Veterinary College, Sikar, Rajasthan, Krantisinh Nana Patil College of Veterinary Science, Shirval, Satara, Maharashtra; Nagpur Veterinary College, Nagpur, Maharashtra; College of Veterinary Science & A.H., A.A.U., Anand, Gujarat; Vanbandhu College of Veterinary Science and A.H., N.A.U., Navsari, Gujarat; College of Veterinary Science & A.H, S.D.A.U., SKnagar, Gujarat & College of Veterinary Science & A.H., J.A.U., Junagadh, Gujarat. From each college, two students have participated. Subsequently, after the inaugural function online screening examination was held at the examination hall, JAU, Junagadh at 11.00 a.m. At the end of the examination, the first four teams who got maximum marks were selected to participate in the final quiz.

The college team from Junagadh, Durg, Shirwal & SKnagar were got the highest marks & participated in the final quiz. Final quiz held at Seminar Hall, College of Veterinary Science & A.H., J.A.U., Junagadh at 2:30 p.m. The final quiz had five rounds contain questions from Veterinary Physiology in the form of true-false, MCQ, identify the picture & rapid fire round. All four teams participated with a brave heart & with the spirit of victory. At the end of the quiz, Ms. Sunita Patel and Shivam Mathur from College of Veterinary Science & A.H., Anjora, Durg, Chhattisgarh won the final quiz & Veterinary College, Shirwal was runners up. Dr. J. R. Khan and Dr. A. K. Sharma gave the trophy & certificates to winner team. All participants were got the certificates.

3. Five days Online Vocational Training on "Immunological Advancements in Male and Female Fertility"

Department of Veterinary Physiology & Biochemistry in collaboration with Department of Veterinary Gynaecology and Obstetrics, College of Veterinary Science & A.H., Junagadh

Agricultural University, Junagadh organized five days of Online Vocational Training on "Immunological Advancements in Male and female Fertility" from 1st to 5th September, 2020. The training was organized under the aegis of Institutional Development Plan, Indian Council of Agricultural Research, New Delhi. **Dr. K. B. Vala** Associate Professor and Head, Department of Veterinary Gynaecology and Obstetrics was organizing secretary and **Dr. A. K. Sharma**, Associate Professor and Head, Department of Veterinary Physiology & Biochemistry, COVSAH, JAU, Junagadh was the Co-organizing secretary.

One Thousand one hundred and ninety-one (1191) distinguished speakers and participants from all over the nation including the scientists, teaching faculty and students of various Agricultural University, National Research Institutes including the host Junagadh Agricultural University (JAU) registered in this Online Vocational Training. All the eminent speakers, distinguished faculties and students from all over the nation joined this training program by online Zoom app (licensed version), YouTube, Facebook and JAU live links.

The Online Vocational Training mainly focused on recent advances related to reproductive Immunological Advancements in animal sciences. The program featured demonstrations, videos, problem-solving and panel discussion by experts with students and faculties on various areas of female and male reproductive and Immunological aspects. Eminent speakers from National institutes and Various Agricultural Universities all over the nation viz. Dr. M. L. Madan (Ex Vice Chancellor, DUVASU, Mathura, UP), Dr. A. K. Gahlot (Ex Vice Chancellor, RAJUVAS, Bikaner, Rajasthan), Dr. F. S. Kavani (Retd. Professor & Head, Department of Veterinary Gynaecology & Obstetrics, Veterinary College, AAU, Anand, Gujarat), **Dr. G Taru Sharma** (Principal Scientist& Head, P & C Division, IVRI, Izatnagar), Dr. G. N. Purohit (Professor & Head Department of Veterinary Gynaecology & Obstetrics, Veterinary College, RAJUVAS, Bikaner, Rajasthan), Dr. A. J. Dhami (Professor & Head, Department of Veterinary Gynaecology & Obstetrics, Veterinary College, AAU, Anand, Gujarat), Dr. B. N. Suthar (Professor & Head, Department of Veterinary Gynaecology & Obstetrics, Veterinary College, SDAU, SKnagar, Gujarat), Dr. S. P. Ghuman (Professor, TVCC, GADVASU, Ludhiana, Punjab), Dr. M. T. Panchal (Professor, Department of Veterinary Gynaecology & Obstetrics, Veterinary College, AAU, Anand, Gujarat), Dr. Sarita U. Gulwane (Professor & Head, Department of Veterinary Gynaecology & Obstetrics, Veterinary College, MVC, MAFSU, Parel, Mumbai, Maharashtra) and Dr. Dilip Swain (Assistant Professor, Department of Veterinary Physiology, DUVASU, Mathura, UP) thoroughly discussed their relevant topics before the participants.

4. Five days Online Vocational Training on "Advancements in Physiological Function Tests in Domestic Animals and Pets"

Five Days online vocational training program on "Advancements in Physiological Function Tests in Domestic Animals & Pets" was organized by the Department of Veterinary Physiology & Biochemistry at College of Veterinary Science and Animal Husbandry, Junagadh Agricultural University, Junagadh under Institutional Development Plan, Indian Council of Agricultural Research, New Delhi from 1st to 5th March, 2021. **Dr. A. K. Sharma**, Associate Professor and Head, Department of Veterinary Physiology & Biochemistry, COVSAH, JAU, Junagadh was the organizing secretary. Total six hundred and six (606) participants registered from across the country. The participants were faculties and students belonging to most of the

Veterinary Colleges in India. All the eminent speakers, distinguished faculties and students from all over the nation joined this training program by online Zoom app (licensed version), YouTube, Facebook and JAU live links.

The training featured demonstrations, videos, problem-solving and panel discussion by experts with students and faculties on various advancements in physiological function tests in domestic animals and pets. Eminent speakers from National institutes and Various Agricultural Universities all over the nation viz. Dr. V. P. Vadodaria (Former Dean & Professor of Physiology, SDAU, SKnagar, Dantiwada), Dr. N. H. Mohan (Principal Scientist & ICAR National Fellow, ICAR-National Research Centre on Pig, Rani, Guwahati, Assam), Dr. Sunil Rastogi (Prof. & Head, Dept. of Vet. Physiology & Biochemistry, COVS&AH, GBPUA&T, Pantnagar), Dr. A. Sha. Arun (Director- Research & Veterinary Operations, Bennerghatta Bear Rescue Centre, Bennerghatta Biological Park, Bengaluru), Dr. Arunkumar Madan, (Professor and Head, Department of Veterinary Physiology and Biochemistry, Veterinary College, DUVASU, Mathura, U.P.), Dr. AshishMishra (ICAR-NIANP, Adugodi, Bengaluru, Karnataka), Dr. R. J. Padodara (Assistant Professor, Department of Veterinary Physiology and Biochemistry, Veterinary College, JAU, Junagadh), Dr. Ninam Jacob (Professor and head, Department of Veterinary Physiology, Rajiv Gandhi Institute Education and Research, Puducherry), Dr. Sunita Pareek (Associate Professor & I/C Head, Department of Veterinary Physiology, CVAS, RAJUVAS, Bikaner, Rajasthan), Dr. A. K. Shrama (Associate Professor & Head, Department of Veterinary Physiology & Biochemistry, COVSAH), Dr. K. S. Roy (Principal Scientist, Stress Physiology Lab., NIANP-ICAR, Adugodi, Bengaluru, Karnataka), Dr. S. W. Bonde (Professor & University Head, Department of Veterinary Biochemistry, Nagpur Veterinary College, MAFSU, Nagpur, Maharashtra)thoroughly discussed their relevant topics before the participants. All the participants received their certificates for participation in the training.

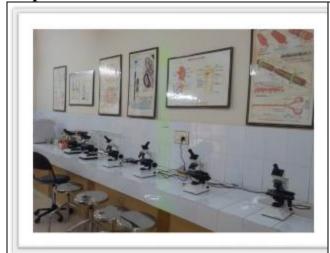
List of current year publications:

Sr. No.	Title of Paper	Full Name of Journal
1	Assessment of Blood Cells' Immunocompetence around Parturition in Gir Cows and Jaffrabadi Buffaloes	Veterinary Research International
2	Hematological assessment of healthy Gir cattle on an established farm	Journal of Entomology and Zoology Studies
3	Hematology of Jaffarabadi buffaloes on an established farm: Effect of various physiological parameters	Journal of Entomology and Zoology Studies
4	Transform Infrared Spectroscopic Characterization and Application into Cattle Abdominal Hernia Repair	Section B: Biological Sciences.
5	Preparation, characterization, and xenotransplantation of the caprine acellular dermal matrix.	Xenotransplantation.
6	Bubaline Diaphragm Matrix: Development and Clinical Assessment into Cattle Abdominal Hernia Repair	Brazilian archives of biology and technology

7	A study of histochemical distribution in full-term placental cotyledon of Gir cows and Jaffrabadi buffaloes	International Journal of Livestock Research
×	Gross Morphometric Study on Pineal and Pituitary Glands of Jaffarabadi Buffalo During Different Seasons of the Year	_
	Breeding, Calf and Health Management Practices Opted by Buffalo Owners in Junagadh and Porbandar Districts of Gujarat: A Comparative Study	
10	Clinical presentation and therapeutic management of ivermectin toxicity in German Spitz Dog	Journal of Entomology & Zoology Studies

Media Gallery:

Departmental Facilities and Routine Activities:






























Glimpses of Departmental Activities:

1. National Training on "Latest Advancement in Upstream Reproductive Physiological Techniques"















2. Zonal (West) Level "Veterinary Physiology Quiz Competition - 2020"





3. Five days Online Vocational Training on "Immunological Advancements in Male and Female Fertility"



4. Five days Online Vocational Training on "Advancements in Physiological Function Tests in Domestic Animals and Pets"







Subject / Courses offered at UG / PG / Polytechnic:

A) No. of UG courses being offered:

Sr. No.	Subject code	Subject Title	Credit	Year		
Veterinary Physiology						
1	VPY	Veterinary Physiology	4+1=5	I year		
Veterinary Biochemistry						
1 VBC		Veterinary Biochemistry	2+1=3	II year		

B) No. of PG courses being offered:

Sr. No.	Course No.	Course Title	Credit
Veterin	ary Physiol	ogy	
1	VPY 601	Physiology of Digestion	2+1
2	VPY 602	Cardiovascular and Respiratory Physiology	2+1
3	VPY 603	Renal Physiology and Body fluid dynamics	2+1
4	VPY 604	Hematology	2+1
5	VPY 605	Vitamins and Minerals in Animal Physiology	2+0
6	VPY 606	Physiology of Animal Reproduction	2+1
7	VPY 607	Clinical Physiology	2+1
8	VPY 608	Neuromuscular Physiology	2+1
9	VPY 609	Chemical Bioregulation in Physiological Functions	3+0
10	VPY 610	Research Techniques in Veterinary Physiology	0+2
11	VPY 691	Master's Seminar	1+0
12	VPY 699	Master's Research	20

13	VPY 701	Applied Physiology of Body Fluids and Electrolytes	2+1				
14	VPY 702	Physiology of Animal Behaviour	2+0				
15	VPY 703	Comparative Physiology of Ruminant Digestion	2+1				
16	VPY 704	Advances in Neuro-endocrinology	2+1				
17	VPY 705	Myophysiology and Kinesiology	2+1				
18	VPY 706	Avian Physiology	2+1				
19	VPY 707	Physiology of Lactation	2+1				
20	VPY 708	Advances in Environmental Physiology and Growth	2+1				
21	VPY 709	Advances in Rumen Microbiology and Metabolism	2+1				
22	VPY 710	Advances in Immunophysiology	2+1				
23	VPY 711	Physiology of Stress	2+1				
24	VPY 790	Special Problem	0+2				
25	VPY 791	Doctoral Seminar I	1+0				
26	VPY 792	Doctoral Seminar II	1+0				
27	VPY 799	Doctoral Research	45				
Veterii	Veterinary Biochemistry						
1	VBC 601	Chemistry of Animal Cell	2+0				
2	VBC 602	Techniques in Biochemistry	0+2				
3	VBC 603	Applications of Genomics and Proteomics in Molecular Biology	2+0				
4	VBC 604	Biochemistry of Biomolecules: Carbohydrates, Lipids and Membrane's structure	2+0				
5	VBC 605	Enzyme Catalysis, Kinetics, Inhibition and Regulation	2+0				
6	VBC 606	Metabolism-I: Carbohydrates and Lipids	2+0				
7	VBC 607	Metabolism-II: Nucleic acid and Amino acids	2+0				
8	VBC 608	Metabolism-III: Integration and Regulation	2+0				
9	VBC 609	Central Dogma and Protein function	2+0				
10	VBC 610	Clinical Biochemistry of Animals	2+1				
11	VBC 611	Biochemical basis of diseases of Domestic animals	2+0				
12	VBC 612	Endocrinology and Reproductive Biochemistry	2+0				
13	VBC 613	Biochemical basis of animals production	2+1				
14	VBC 691	Master's Seminar	1+0				
15	VBC 699	Master's Research	20				
16	VBC 701	Advances in Biochemistry of Ruminant Disorders	2+0				
17	VBC 702	Advances in Enzymology	2+0				

18	VBC 703	Advances in Clinical Biochemistry	0+2
19	VBC 704	Membrane Dynamics and Signal Transduction in Animal Cell	2+0
20	VBC 705	Methods in Protein Analysis	2+1
21	VBC 706	Nutritional Biochemistry	2+0
22	VBC 707	Advances in Intermediary Metabolism	2+0
23	VBC 708	Endocrine Control of Fuel Metabolism	2+0
24	VBC 709	Diagnostic Enzymology-I	2+0
25	VBC 710	Diagnostic Enzymology-II	2+0
26	VBC 711	Biochemistry of Development and Differentiation	2+0
27	VBC 712	Advances in Techniques in Biochemistry	1+1
28	VBC 713	Advances in Mineral and Vitamin Metabolism and Related Diseases	2+0
29	VBC 790	Special Problem	0+2
30	VBC 791	Doctoral Seminar I	1+0
31	VBC 792	Doctoral Seminar II	1+0
32	VBC 799	Doctoral Research	45

C) No. of Polytechnic courses being offered:

Sr. No.	Course No.	Course Title	Credit	Semester
1	APHY-111	Introductory Animal Physiology	3+1=4	I

Contact us:

Dr. Arun Kumar Sharma

M.V.Sc., Ph.D. (Veterinary Physiology)

Associate Professor and Head,

Dept. of Veterinary Physiology & Biochemistry, Junagadh

Mobile No. - 9727743994

E-mail: <u>drarunvet@gmail.com</u>

DEPARTMENT OF VETERINARY & ANIMAL HUSBANDRY EXTENSION

Faculty:

S r. N o.	Name	Design ation	e-mail	Phone	Join ing year	Qualifica tion	Experi ence in years	Publica tions (No. of researc h papers)
1	Dr. S.W. Sawar kar	Associa te Profess or& Head	drsurendrasawarkar@gmail.com, surendrasawarkar@re diffmail.com	890596 7519	2012	B.V.Sc. & A.H., M.Sc., Ph.D. (IVRI) Vety. & A.H. Extension , M.B.A. (HRM), B.A. (Mass Communi cation & Journalis m)	18	12
2	Dr. G.M. Chaud hari	Assista nt Profess or	drgirish2727@gmail.c om	898043 1993	2013	M.V.Sc (Vety. & A.H. Extension	7	10

About the Department:

Department of Veterinary & Animal Husbandry Extension was started in the year 2008 along with the establishment of College of Veterinary Science & Animal Husbandry, in Junagadh Agricultural University at Junagadh. At present, Department of Veterinary & Animal Husbandry Extension is independently functioning in teaching of undergraduate, postgraduate studies in Veterinary Science and Polytechnic Diploma in Animal Husbandry. This department equipped with necessary infrastructure as per VCI norms, audio-visual practical labs etc. used for

facilitating leadership development among students. The department co-ordinates with other departments of college regarding advisory services on Gujarat i-khedut portal and engaged with organizing skill development training programs for youths, farmers and para-vets as well as participation of the faculty members in various extension activities through Krushi Melas, Ratri Shibir, Goshtis, Krushi Mahotshav, ATMA lecturesorganized outside. Department is engaged in preparation of literatures and audiovisual aids for communication of farmers and to deliver radio talks on community radio.

Research Areas:

- 1. Adoption of animal husbandry practices
- 2. New technology used in animal husbandry
- 3. Animal husbandry training and education
- 4. Communication analysis of animal husbandry farmers
- 5. Socio-economic studies of animal husbandry farmers

Research Projects: Nil

Achievement: Nil

Research Publications: Nil

Media Gallery Photo Gallery





Audio-visual lab

Teaching/Research lab



Training Programme (2012)



Participation in Training Programmes (2012-13)



Audio-visual laboratory for students



Leadership development in students

Contact Us:

Address: Dr. S.W. Sawarkar

Associate Professor & Head

Department of Veteirnary & Animal Husbandry Extension

College of Veterinary Science & Animal Husbandry,

Junagadh Agricultural University,

Junagadh- 362001

District: Junagadh- (Gujarat)

Phone: 0285-2670722- (Extn: 114)

Mobile: 8905967519

Email: surendrasawarkar@rediffmail.com

Courses offered by the Department (optional/additional information)

UG Programme

Theory & Practical (VCI, MSVE, 2016 Rules)

Sr. No.	Course offered (Third Year)	Credits
1	Veterinary & Animal Husbandry Extension Education	3+1
	Theory	
	Unit-1: Livestock based livelihoods and their evolution	
	Unit 2: Extension education and development	
	Unit 3: Rural Sociology in veterinary extension	
	Unit 4: Transfer of Technology for livestock development	
	Unit 5: Communication and extension teaching methods	
	Unit 6: Livestock economics and marketing	
	Unit 7: Livestock Entrepreneurship	
	Unit 8: Information and communication technology	
	Unit 9: Contemporary issues in livestock enterprises	
	Practical	
	Unit 1 and Unit -2	

PG Programme

Sr.	Code	Course Title	Credit
No.			
1	AHE 601	Fundamentals Of Veterinary And Animal Husbandry	2+1
		Extension	
2	AHE 602	Communication For Livestock Development	1+1
3	AHE- 603	Diffusion And Adoption Of Animal Husbandry	2+1
		Practices	
4	AHE-604	Extension Techniques and Audio Visual Aids	2+1
5	AHE-605	Animal Husbandry Programme Planning and Evaluation	2+1
6	AHE-606	Research Methodology in Veterinary and Animal	2+1
		Husbandry Extension	

7	AHE-607	Social Psychology and Group Dynamics	2+1
8	AHE-608	Animal Husbandry Development Programmes	1+0
9	AHE-609	Developments in the Concept of Extension	1+0
10	AHE-610	Human Resource Management in Animal Husbandry	2+1
		Sector	
11	AHE-611	Gender and Livestock Development	1+0
12	AHE-612	Information and Communication Technology in	1+1
		Livestock Development	
13	AHE-691	Master Seminar	1+0
14	AHE-699	Master Research	20

PhD Programme

Sr. No	Code	Course Title	Credit
1	AHE 701	Organizational Management	3+0
2	AHE-702	Farm Journalism and Public relations	2+1
3	AHE-703	Advance research techniques in social research	3+1
4	AHE-704	Training for human resource development	2+1
5	AHE-705	Polices and regulations in livestock sector	2+0
6	AHE-706	Educational technology	2+0
7	AHE-707	Dynamics of change	2+0
8	AHE-708	Organizational communication	2+1
9	AHE790	Special Problem	0+2
10	AHE-791	Doctoral Seminar-1	1+0
11	AHE-792	Doctoral Seminar-2	1+0
12	AHE-799	Doctoral Research	45

DEPARTMENT OF VETERINARY MICROBIOLOGY

Faculty

Sr N o.	Name	Designa tion	Email	Phone	Joini ng Year	Qualifica tion	Experie nce in year	Publicat ion (numbe r of researc h paper)
1.	Dr. Bhaves h B. Javia	Associat e Professo r	bbjavia@yahoo.co m	9662055 453	2009	Ph.D.	12 Years	33
2.	Dr. Sanjay N. Ghodas ara	Assistan t Professo r	dr_sanjayvet@yaho o.co.in	9662055 459	2009	Ph.D.	12 Years	65
3.	Dr. Dilipsi nh B. Barad	Assistan t Professo r	dr.dbbarad@rediff mail.com	9428441 994	2012	Ph.D.	09 Year	20

About the Department

The Department of Veterinary Microbiology was established since the inception of College of Veterinary Science and Animal Husbandry in the year 2008. The department is offering Under Graduate, Post Graduate and Doctoral courses to the students. Apart from the teaching, department also carry out investigation of various biological samples to strengthen the treatment and management of clinical cases at college clinic. The department is functioning under the administration of College of Veterinary Science and Animal Husbandry, KU, Junagadh.

Objectives:

- To impart education in the subject of Veterinary Microbiology to the Under graduate and Post graduate students.
- To provide laboratory facilities for Microbial Isolation, Identification, Biochemical characterization and Antibiotic sensitivity of various biological samples received from college clinics.

- Department impart technical services during various clinical camps.
- To conduct various need base research studies.
- Expert lectures during seminar/symposium/krushimela/farmer's training etc.

Research area

- Optimization of multiplex PCR and Real Time PCR for identification of MRSA from clinical samples.
- Molecular characterization of staphylococcal cassette chromosome *mec* (SSC*mec*) types of Methicillin-resistance Staphylococci and Extended Spectrum Beta-Lactamase (ESBL) producing *Escherichia coli* from Poultry
- Isolation and characterization of bacteriophage against multi drug resistant Staphylococci.
- Seroepidemiology, isolation and molecular detection of Brucella Infection from animals and *Peste-des-petits Ruminants Virus* in Sheep and Goats

Project in brief

• The department has completed 15 technical programs funded by JAU and drawn out a fruitful recommendations for scientific as well as farmer's community in collaboration with other departments.

Completed projects						
Sr. No.	Name of the project	Duration of Project	Funding agency	Budget	PI and CO-PI of the projects	
1.	Technical assistance for wild life health care, disease diagnosis and therapeutic management	2016-2019	Zoo, Junagadh	75 lacks	Dr. J. S. Patel (PI) Dr. B. S. Mathapati (Co. PI)	

Achievements

- The department has organized three ASCARD training and four collaborative training (with other departments) to strengthen the field veterinarians and para veterinarians.
- In last five years, Department has processed more than ten thousand biological samples received from college clinic as well as across the saurashtra region.
- Strengthened the department for M.V.Sc. and Ph. D. education and research work.
- Dr. B. S.Mathapati received the Dr.S. N. Singh memorial award for best research article
- Dr. B. B. Javia received the "Best Programme Officer-NSS" award
- Dr. V. R. Nimavat, Ex. M. V. Sc. Scholar received the "Poster Presentation Award" (First Position) in the national conference held at Anand, Gujarat

Research publications

Sr. No.	Type of publication	Number
1	Books	1
2	Book chapter	7
3	Practical manual	8
4	Lead paper	2
4	Popular article/abstract	23
5	Research paper (≥ 6 NAAS rating)	13
6	Research paper (< 6 NAAS rating)	76

Department publications:

- B. B. Javia, B. S. Mathapati, D. B. Barad, S. N. Ghodasara, H. H. Savsani, A. R. Bhadaniya, D. T. Fefar, U. D. Patel and S. H. Sindhi. 2020. Bacteriological and Molecular Detection with Antimicrobial Resistance Pattern of Major Streptococcus spp. Isolated from Bovine Mastitis. *Int.J. Curr. Microbiol. App. Sci.* 9(11): 2443-2451
- A.S. Patel, A.R. Bariya, S.N. Ghodasara, J.A. Chavda, and S.S. Patil. 2020. Total carotene content and quality characteristics of pumpkin flavoured buffalo milk. *Heliyon*6:1-5
- S. H. Sindhi, B. S. Mathapati, V. L. Parmar, S. Marandi 1, M. Sumankumar, B. B. Javia, S. N.Ghodasara, J. B. Kathiriya, K. R. Bhedi and J. S. Patel. 2020. Prevalence of Campylobacter spp. Isolated from Poultry, Human and Environment in Junagadh District of Gujarat, India. *Int.J. Curr. Microbiol. App. Sci.* 9(9): 3319-3326
- S. H. Sindhi, K. R. Bhedi, J. B. Kathiriya and S. N. Ghodasara. 2020. Crimean Congo Haemorrhagic Fever: An Emerging Tick-borne Metazoonosis. Int.J.Curr.Microbiol.App.Sci.9(6): 2368-2375
- J.B. Kathiriya, N.M. Shah, J.S. Patel, B.B. Javia, M.M. Tajpara, S.N. Ghodasaraand D.B. Barad. 2020. Epidemiological surveillance of Dengue fever: An overview. *International Journal of Veterinary Sciences and Animal Husbandry*. **5(6)**: 01-10.
- Jaysukh kathiriya, Nalikant M. Shah, Bhavesh J. Trangadia, Samiullakhan H. Sindhi, Bhavesh B. Javia and Sanjay Ghodasara. 2020. Lateral flow assay as a field test for sero-diagnosis of Brucellosis in small ruminants. *Ind J Vet Sci and Biotech.* **16 (2, 3 & 4)**: 40-44.

Harshad B. Patel, Urvesh D. Patel, Chirag M. Modi and Bhavesh B. Javia. 2020. Hematology and biochemical profile after repeated dose intravenous administration of marbofloxacin in broiler chicken. *Journal of veterinary pharmacology and toxicology*. **19** (1): 77-81.



Departmental diagnostic facilities

Biosafety cabinet for virological work



Laboratory area for molecular work



Lyophilized bacterial culture



Washing, sterilization and media preperation facilities at department



Practical class room for under graduate teaching activities

DEPARTMENT OF VETERINARY PHARMACOLOGY AND TOXICOLOGY

Faculty Profile

Sr.	Name	Designati	Email:	Mobile	Joinin	Qualifi	Experie	Resear
N		on			g year	cation	nce	ch
0.							(Year)	papers
1	Dr. U. D.	Associate	urvesh1981	97250038	2011	Ph.D.	10 + 04	80
	Patel	Professor	@yahoo.com	18	(JAU)		(Other)	
		and Head						
2	Dr. H. B.	Assistant	harshadvet@	95585147	2011	Ph.D.	10	48
	Patel	Professor	gmail.com	61	(JAU)			
3	Dr. C.M.	Assistant	chiragvets@	94287574	2013	Ph.D.	7.5	68
	Modi	Professor	yahoo.co.in	09	(JAU)			

About the Department

The Department of Veterinary Pharmacologyand Toxicology came in existence in 2010 during the third year of inception of the College of Veterinary Science and Animal Husbandry, Junagadh. The department progressed steadily by delivering the quality education to undergraduate and post-graduate students up to Doctorate level. The department extends the expertise to provide the education to students of Diploma in A.H., Junagadh. The department is recognized by ICAR to run the post-graduate programme in Veterinary Pharmacology and Toxicology. The modern equipment available in the department (HPLC, Preparatory HPLC, HPTLC, PCR etc.) and competent professors have been attracting students from other states of the country for study at post-graduate level. The department has nurtured the post-graduate and doctoral students who got the good position in professional life/career by becoming the scientists and entrepreneurs in India and abroad. The department is having Drug disposition Lab., Experimental pharmacology Lab., Ethnopharmacology Lab., and Molecular toxicology Lab. with modern instrumentation facility to work in the field of pharmacokinetics, toxicokinetics, pharmacodynamics, ethnopharmacology, toxicogenomics and pharmacogenomics. In addition, the department has developed the novel and unique facility of zebrafish laboratory to explore the toxicity of chemicals. The department also has a library facility for post-graduate students. A plan Research Scheme is also run by the department.

Research Area

- 8. Pharmacokinetics and Toxicokinetics
- 9. Pharmacodynamics
- 10. Drug-drug interaction
- 11. Ethnopharmacology
- 12. Preclinical toxicity
- 13. Molecular toxicology
- 14. Molecular pharmacology

Project Detail

On g	On going							
Sr.	Title of scheme	Duration	Funding	Budget	Principal			
No.			Agency		Investigator			
1	Evaluation of	Ongoing from	Government	-	PI: Dr. U.D. Patel			
	Pharmacological	2013	of Gujarat					
	activity of Indigenous		(Plan scheme)		Co. PI:			
	medicinal plants of				Dr. H. B. Patel, Dr.			
	Saurashtra region at				B. B. Javia (Vet.			
	Junagadh				Microbiology)			

Achievements and List of Research Publications

Awards/ Medals Received by the Faculty/ Students

- 1. Best Poster Presentation Award (Second Position) by ISVPT (2020) Dr. U. D. Patel
- 2. Best Oral Presentation Award by ISVPT (2019) Dr. U. D. Patel
- 3. Prof. V.V. Ranade Young Scientist Award from ISVPT (2018) Dr. H. B. Patel
- 4. Best Oral presentation of Research Paper from ISVPT (2018) Dr. H. B. Patel
- 5. Prof. J. P. Trivedi award by GAAS award (2013) Dr. U. D. Patel
- 6. INTAS young scientist from ISVPT (2009) Dr. U. D. Patel

Other achievements

- Total 64 medicinal plants of Saurashtra region were evaluated for various pharmacological activities like antibacterial, anti-inflammatory, antioxidant, antidiabetic and wound healing.
- Various *in vivo* studies have been carried out to explore the efficacy of extracts of plants in laboratory.
- Total 15 research recommendations were given for scientific community.
- Various herbal formulations have been evaluated for having pharmacological effects in laboratory animals and farm animals.
- P.G. students passed out from Department have been placed in Pharma sector (Cadila healthcare, Dabur, Torrent Pharma, Jay Research Foundation etc), Government and non-government organization.
- Power Point Presentations have been prepared for all units of UG and P.G. courses
- A book on short questions for U.G. and P.G. students has been published.
- Class notes for all courses are available with faculty members
- Practical manuals of all courses have been prepared.

List of Recent Research Publications(2019-20)

- 6. Patel, H.B., Patel, U.D., Modi, C.M., Ladumor, V.C., Makwana, C.N. and Rao, S.S. (2020). Pharmacokinetics of marbofloxacin following oral administration in piperine, quercetin alone and both in combination pretreated broiler chickens. *Indian Journal of Animal Research*. DOI: 10.18805/IJAR.B-4300. (NASS Rating -6.44)
- 7. V. B. Chauhan, C. M. Modi, U. D. Patel, and H. B. Patel. (2020). The effect of piperine preconditioning on the pharmacokinetics of orally administered marbofloxacin in rats. *Veterinarski Arhiv.* 90 (1):69-75. (NAAS Rating -6.49)
- 8. U. D. Patel, P. R. Bhatt, K. B. Pandya, H. B. Patel & C. M. Modi. (2020). Cadmium induced oxidative stress-mediated pathophysiological alterations in chickens and their amelioration

- by polyherbal mixture enriched feed. *Indian Journal of Traditional Knowledge*. 20 (1): 41-53. (NASS Rating -6.92)
- 9. Patel, H. B., Patel, U. D., Modi, C. M., Fefar D. T. and Bhadaniya A. R. (2020). Effect of piperine and quercetin pretreatment on safety profile of marbofloxacin after repeated oral administration in broiler chickens. *Annals of Phytomedicine*. 9(2):283-292. (NASS Rating 5.95)
- 10. Patel, H. B., Patel, U. D., Modi, C. M. and Javia B. B. (2020). Hematological and biochemical profile after repeated dose intravenous administration of marbofloxacin in broiler chickens. *Journal of Veterinary Pharmacology and Toxicology*, 19(1): 77-81 (NAAS Rating -4.43)
- 11. Harshad B. Patel, Urvesh D. Patel, Basavaraj S. Mathapati, Chirag M. Modi. (2019). Effect of piperine and quercetin alone or in combination with marbofloxacin on CYP3A37 and MDR1 mRNA expression levels in broiler chickens. *Research in Veterinary Science*. 126:178-183. (NASS Rating -7.89).
- 12. P. R. Bhatt, Kajal B. Pandya, U. D. Patel, H. B. Patel and C. M. Modi (2019). Survey on Ethnoveterinary Practices around Junagadh, Gujarat, India. Indian Journal of Pharmaceutical Sciences. 81(1):161-167. (NASS Rating -6.72).
- 13. C.N. Makwana, S.S. Rao, U.D. Patel, C.M. Modi, H.B. Patel and D.T. Fefar (2019). Status of Oxidative Stress in Cerebral Cortex and Testes, Acetylcholinesterase Activity in Cerebral Cortex and Sperm Parameters in Cadmium-Exposed Rats. *Indian Journal of Animal Research*. B-3844:1-9. (NASS Rating -6.44).
- 14. Vipul B. Chauhan, Chirag M. Modi, Harshad B. Patel and Urvesh D. Patel. (2019). Evaluation of pathophysiological alterations in rats administered with marbofloxacin alone and with piperine pretreatment. *Annals of Phytomedicine*. 8(1): 178-184. (NASS Rating 5.95).
- 15. Punit R. Bhatt, Urvesh D. Patel, Chirag M. Modi, Kajal B. Pandya and Harshad B. Patel. (2019). Thin-layer chromatography and *in vitro* free radical scavenging activity of few medicinal plants from the surroundings of Junagadh, Gujarat, India. *Annals of Phytomedicine* 8(1): 45-55. (NASS Rating -5.95).
- 16. Punit R. Bhatt, Kajal B. Pandya, Urvesh D. Patel, Chirag M. Modi, Harshad B. Patel and Bhavesh B. Javia. (2019). Antidiabetic, antioxidant and anti-inflammatory activity of medicinal plants collected from nearby area of Junagadh, Gujarat. *Annals of Phytomedicine* 8(2): 75-84. (NASS Rating -5.95).
- 17. Kajal B. Pandya, Harshad B. Patel, Punit R. Bhatt, Urvesh D. Patel and Chirag M. Modi (2019). In vitro antibacterial activity of sixteen medicinal plants collected from nearby region of Junagadh, Gujarat (India). *The Pharma Innovation Journal*. 8(3): 662-667. (NASS Rating -5.23).
- 18. Harshad B. Patel, Urvesh D. Patel, Chirag M. Modi, Punit R. Bhatt and Kajal B. Pandya (2019). In vitro anti-diabetic activity of various indigenous medicinal plants of Junagadh region (Gujarat, India). *The Pharma Innovation Journal*. 8(4): 1133-1138. (NASS Rating 5.23).
- 19. Chirag M Modi, Urvesh D Patel and Harshad B Patel (2019). Effect of piperine preconditioning on pharmacokinetics of marbofloxacin following subcutaneous administration in rats. *The Pharma Innovation Journal*. 8(9): 259-264. (NASS Rating -5.23).
- 20. S.S. Rao, C.N. Makwana, U.D. Patel, V.C. Ladumor, H.B. Patel and C.M. Modi (2019). Oxidative Stress Mediated Dose-Dependent Pathophysiological Alterations in Liver, Kidney,

- Heart and Intestine of Rats Exposed to Different Levels of Cadmium Chloride. *International Journal of Current Microbiology and Applied Sciences*. 8(1): 393-409.
- 21. Chirag M. Modi, Punit R. Bhatt, Kajal B. Pandya, Harshad B. Patel and Urvesh D. Patel. (2019). Comparative Evaluation of *in vitro* Anti-Inflammatory Activity of Different Extracts of Selected Medicinal Plants from Saurashtra Region, Gujarat, India. *International Journal of Current Microbiology and Applied Sciences* 8(5): 1686-1698.
- 22. Shivani L Solanki, Chirag M Modi, Harshad B Patel, Urvesh D Patel and Dixita H Bhadarka. (2019). Phytochemical screening and thin-layer chromatography of six medicinal plants from the surroundings of Junagadh, Gujarat, India. *Journal of Pharmacognosy and Phytochemistry*. 8(4): 3122-3126.

Activities/Trainings/Seminars/Workshops organized by Department

- 1. National Seminar cum Training on "Applications of advanced instrumentation in drug discovery and role of veterinarian in biomedical science" organized by Department of Veterinary Pharmacology and Toxicology, College of Veterinary Science and A.H., Junagadh Agricultural University, Junagadh, JAU on 4th January, 2019 under IDP, ICAR.
- 2. National Training on "Automation and advance in Chromatography" organized by Department of Veterinary Pharmacology and Toxicology, College of Veterinary Science and A.H., Junagadh Agricultural University, Junagadh, JAU during 6th to 7th, September 2019 under IDP, ICAR.

Information of Courses offered Under-graduate Programme (As per VCI MSVE, 2016)

Sr. No.	Course Title	Credit
1	Veterinary Pharmacology and Toxicology	4+1
	Theory	
	Unit 1: General Pharmacology	
	Unit 2: Drugs Acting on ANS	
	Unit 3: Drugs Acting on CNS	
	Unit 4: Drugs Acting on Different body Systems	
	Unit 5: Veterinary Chemotherapy	
	Unit 6: Veterinary Toxicology	
	Practical	
	Unit 1: General Pharmacology	
	Unit 2: ANS Pharmacology	
	Unit 3: CNS Pharmacology	
	Unit 4: Veterinary Chemotherapy	
	Unit 5: Veterinary Toxicology	

Post-graduate Programme

Sr. No.	Code	Course Title	Credits
1.	VPT 601	General Pharmacology	2+0=2
2.	VPT 602	Autonomic and Autacoid Pharmacology	2+1=3
3.	VPT 603	CNS Pharmacology	2+1=3

4.	VPT 604	Digestive and Respiratory Pharmacology	2+0=2
5.	VPT 605	Cardiovascular and Renal Pharmacology	2+0=2
6.	VPT 606	Endocrine and Reproductive Pharmacology	2+0=2
7.	VPT 607	Chemotherapy	2+1=3
8.	VPT 608	Toxicology of Xenobiotics	2+1=3
9.	VPT 609	Toxicology of Plants and Toxins	2+0=2
10.	VPT 610	Pharmacological Techniques	1+1=2
11.	VPT 611	Techniques in Toxicology	1+1=2
12.	VPT 612	Ethnopharmacology	2+0=2
13.	VPT 691	Master Seminar	1 + 0
14.	VPT 699	Master Research	20

Ph.D. Programme

Sr. No.	Code	Course Title	Credits
1.	VPT 701	Advances in Neuropharmacology	2+0=2
2.	VPT 702	Autacoid Pharmacology	1+0=1
3.	VPT 703	Pharmacology of Herbal Drugs	2+1=3
4.	VPT 704	Drug Metabolism	2+0=2
5.	VPT 705	Molecular Pharmacology	2+0=2
6.	VPT 706	Pharmacokinetics	2+1=3
7.	VPT 707	Pharmacogenomics	2+0=2
8.	VPT 708	Immunopharmacology	1+0=1
9.	VPT 709	Molecular Toxicology	2+0=2
10.	VPT 710	Clinical Pharmacology	1+1=2
11.	VPT 711	Clinical Toxicology	2+1=3
12.	VPT 712	Ecotoxicology	2+0=2
13.	VPT 713	Regulatory toxicology	2+1=3
14.	VPT 790	Special problem	0+2=2
15.	VPT 791	Doctoral seminar I	1+0=1
16.	VPT 792	Doctoral seminar II	1+0=1
17.	VPT 793	Doctoral research	45

Infrastructure Facility and Major Equipment available

Sr. No.	Name of instrument
1.	Preparative High Performance Liquid Chromatography (Prep-HPLC) –
	Shimadzu
2.	High Performance Liquid Chromatography (HPLC) – Shimadzu
3.	HPTLC with accessories – Camag
4.	PCR Machine-Eppendorf
5.	UV visible spectrophotometer
6.	Nitrogen Evaporator with accessories

7.	Solid Phase extraction Assembly
8.	High Precision Balance
9.	Portable ECG
10.	Digital manometer
11.	Ultrasound homogenizer
12.	Rotary Evaporator
13.	Soxhlet apparatus
14.	Laminar Air Flow
15.	Refrigerated centrifuge
16.	Rotarod apparatus
17.	Digital plethysmometer
18.	Digital Actophotometer
19.	Analgesiometer
20.	Cooks Pole Climbing response apparatus
21.	Binocular Microscopes
22.	Digital Oven and Incubator
23.	Fully Automatic Autoclave
24.	Digital Water Bath Incubator Shaker
25.	Deep Freeze (-20 °C)

Photo gallery





Inaugural session Technical session
National Seminar cum Training on Applications of advanced instrumentation in drug discovery and role of veterinarian in biomedical science





Inaugural session Technical session
National Training on Automation and advance in Chromatography



Dr. Odemari Stephen Mbuya and Dr. Shaikh from Florida Agril. And Mechanical University, USA (2015)



Preparative HPLC (Drug Disposition Laboratory)



HPLC with UV and Fluorescent detectors (Drug Disposition Laboratory)



HPTLC (Ethno-pharmacology Laboratory)



Molecular Toxicology Laboratory



Pharmacology and Toxicology Laboratory





Laboratory Animal House facility (Rodent and Zebrafish)



Departmental Library

Contacts Us:

Dr. U. D. Patel,

Associate Professor and Head

Department of Pharmacology and Toxicology,

College of Veterinary Science and AH, Junagadh - 2001

Phone: 0285 – 2670722 (540)

Mobile: 9725003818

e-mail: urvesh1981@yahoomail.com

DEPARTMENT OF VETERINARY PATHOLOGY

Faculty profile-

S r. N o.	Name	Designati on	Email	Mobile	Year of Joini ng	Qualific ation	Experi ence in year	Resea rch paper publis hed
1	Dr. A.R. Bhadaniya	Associate Professor	arbhadaniya@ gmail.com	942738 2372	2009	Ph.D.	12	36
2	Dr. B.J. Trangadiya	Associate Professor	drbjt77@gmai l.com	999894 9710	2018	Ph. D.	16	35
3	Dr. V.A. Kalaria	Assistant Professor	vppcovsah@g mail.com	942777 2774	2009	M.V.Sc.	12	32
4	Dr. D.T. Fefar	Assistant Professor	drdtfefar@gm ail.com	972563 2840	2012	Ph. D.	08	36

About department:

Department of Veterinary Pathology shoulders responsibilities of teaching, research and related extension activities. The Department imparts theoretical and practical knowledge in the field of Veterinary Pathology to undergraduate and postgraduate students. Besides, teaching, research and diagnostic investigations are also carried out on diseases and ailments affecting farm, companion and wild animals and poultry through post-mortem examinations, histopathology, clinical pathology and cytopathology. The department also provides post mortem examination, clinical pathology and histopathology services to various governmental and non-governmental organizations viz; animal husbandry departments, field veterinarians, Zoo, forest departments, etc. The department caters the need of poultry farmers of Saurashtra region of the state through pathological and molecular investigation of important diseases affecting broiler and layer birds. We also provide preventive and therapeutic measures to curb the diseases in birds, thus reducing economic losses to the poultry farmers.

Faculty members of the department recorded virtual video lectures for ICAR IDP-NAHEP Project. These lectures will be uploaded on ICAR Education Portal and students can watch these videos and gain the knowledge of the subject. We also delivered radio talk on topics relevant to animal husbandry and useful to the farmers in vernacular language.

The Department supports and provide technical helps to postgraduate students from other departments of the colleges viz; TVCC, Veterinary pharmacology & toxicology, Veterinary microbiology, Animal nutrition etc.

Research Area:

- Immunohistochemistry
- Molecular Pathology
- Neuropathology
- Occular Pathology

Projects Completed:

1	Evaluation of internal parasitic load from faecal sample at different gaushalas/pajarapol						
2	Aetiopathological studies on broiler mortality in and around Junagadh						
3	Technical assistances for wildlife healthcare, disease diagnosis and therapeutic management						

Achievements:

- □ PhD Thesis work entitled "Studies on Sero-epidemiology, Diagnostic Approaches and Pathology of Caprine Brucellosis" appreciated by The Gujarat Association of Agricultural Sciences (GAAS) for the year 2016-17 on October 03, 2020. –**Dr. B.J. Trangadia**
- Awarded <u>Second</u> Prize (Category-III Faculty/Researchers) in the online Essay Writing Competition on "Challenges in Forensic Veterinary Pathology" organized by the Department of Veterinary Pathology, Rajiv Gandhi Institute of Veterinary Education and Research, Puducherry, India during June, 2020 (Result declared on 11.08.202 through email). –Dr. B.J. Trangadia
- Chauhan JM, Fefar DT, Bhadaniya AR, Trangadia BJ, Kalaria VA, Singh VK, Kumbhani TR, Mathakiya SA and Padaliya NR. (2020). Studies on proliferation biomarkers in squamous cell carcinoma of bullock horn by immunohistochemistry and its correlation with histopathology. Research Paper has been adjudged for Dr. H. R. Mishra Award for Best Oral Presentation by Lady Veterinarian duringIAVP Zonal Conference and National Symposium on "Recent advances in diagnostic pathology for emerging and re-emerging diseases in livestock, poultry under farming conditions and wildlife" organized jointly by IAVP Jharkhand Chapter and the Department of Veterinary Pathology, RVC, BAU, Kanke, Ranchi during February 22-23, 2020 pp. 62.
- □ Kumbhani TR, **Fefar DT**, **Trangadia BJ**, **Bhadaniya AR**, **Kalaria VA**, Mathakiya SA and Vadaliya JV. (2020). Immunohistochemical profiling of squamous cell carcinoma using Proliferative Cell Nuclear Antigen (PCNA) and Ki-67 prognostic biomarkers. Research Paper has been adjudged for **Best Oral Presentation Award** in technical session on "Applied Diagnostic Techniques" at IAVP Zonal Conference and National Symposium on "Recent advances in diagnostic pathology for emerging and re-emerging

- diseases in livestock, poultry under farming conditions and wildlife" organized jointly by IAVP Jharkhand Chapter and the Department of Veterinary Pathology, RVC, BAU, Kanke, Ranchi during February 22-23, 2020 pp. 216.
- □ Raval RJ, Singh VK, **Trangadia BJ**, Dhami AJ and Kavani FS. (2019). Ovarian Dynamics, Blood Biochemical and Hormonal Profile among Double Ovsynch treated Conceived and Non-conceived Anestrus Jaffarabadi Buffaloes. Research Paper has been adjudged for **Best Oral Award** in technical session on "Animal Disease Diagnosis, Health and Reproduction" at VII Annual convention of SVSBT and National Seminar on "Biotechnological Advances for Improving Animal Health and Productivity" held at College of Veterinary Science & AH, NAU, Navsari-396450, Gujarat during December 5-6, 2019 pp. 99.
- □ Conferred *IAVP Achievement Award-2015* for the *Best Farm Animal Pathologist* by the Indian Association of Veterinary Pathologists (IAVP) during the Annual Conference held at Gannavaram, Andhra Pradesh during December 3-5, 2015–**Dr. B.J. Trangadia**
- □ Awarded *Professor J. P. Trivedi Award* sponsored by Shri Hari Om Ashram, Nadiad for research contribution to Animal Science in the field of "Dynamics of fluoride occurrence in relation to fluorosis in animal health in semi arid zone of North Gujarat" for the year 2003. –**Dr. B.J. Trangadia**
- Awarded Late Professor VAJ Pinto Cash Prize for securing the highest OGPA in Veterinary Medicine subject of BVSc & AH Examination held in September, 1999. –Dr. B.J. Trangadia
- □ Awarded *Best Internee Award* during 1998-1999. –**Dr. B.J. Trangadia**

Courses offered at UG /PG:

UG courses:

New	Syllabus as per	VCI (MSVE- 2016)				
Sr. no.		Course Title				
1	Veterinary Pa	thology	4 + 2 = 6	Second		
Old S	Syllabus as per	VCI				
Sr. no.	Course no.	Course Title	Credits	Semester		
1	VPP-211	General Vet. Pathology	1+1=2	III		
2	VPP-221	Systemic Vet. Pathology	2+1=3	IV		
3	VPP-311	Special Vet. Pathology	2+1=3	V		
4	VPP-321	Avian Pathology	1+1=2	VI		
5	VPP-322	Aquatic Animal Diseases, Health care and Management)	1+1=2	VI		

P.G. Courses:

Sr.	Course no.	Course Title	Credits
no.			
1	VPP-601	General Pathology	2+1
2	VPP-602	Techniques in Pathology	1+1
3	VPP-603	Animal Oncology	1+1
4	VPP-604	Clinical Pathology	1+2
5	VPP-605	Necropsy Procedures and Interpretations –I	0+1
6	VPP-606	Necropsy Procedures and Interpretations –II	0+1
7	VPP-607	Systemic Pathology	2+1
8	VPP-608	Pathology of Infectious Diseases of Domestic Animals	2+1
9	VPP-609	Toxicopathology	2+1
10	VPP-610	Avian Pathology	2+1

11	VPP-611	Pathology of Laboratory Animals, Fish and Wild Animals	2+1
12	VPP-612	Veterolegal Pathology	1+0
13	VPP-691	Master's Seminar	1+0
14	VPP-699	Master's Research	20
15	VPP-701	Pathology of Nutritional and Metabolic Disturbances	2+1
16	VPP-702	Advances in Toxicopathology	2+1
17	VPP-703	Advances in Diagnostic Pathology	1+2
18	VPP-704	Ultrastructural Pathology	1+1
19	VPP-705	Immunopathology	2+1
20	VPP-706	Pathology of Important and Emerging Diseases of Pets and Livestock	1+1
21	VPP-707	Advances in Avian Pathology	2+1
22	VPP-708	Pathology of Fungal Diseases	2+1
23	VPP-709	Molecular Pathology of Cell Injury	2+1
24	VPP-710	Experimental Pathology	1+1
25	VPP-790	Special Problem	0+2
26	VPP-791	Doctoral Seminar-I	1+0
27	VPP-792	Doctoral Seminar-II	1+0
28	VPP-799	Doctoral Research	45

Infrastructure Facility and Major Equipment available at department: Infrastructure facilities: Total built-up area: 663.03sq.mt.

Office	Professor room – 1	
	Associate Professor room – 1	
	Assistant Professor room – 1	
	Staff room – 1	
Laboratory	Museum – 1	
	Clinical Pathology Lab. – 1	
	Post graduate Lab 1	
	Post-mortem room - 1	

Histopathology Lab 1
Clinical Service Lab 1
Store – 1

Major equipment available at department:

Sr. No.	Name of equipment
1	Automatic blood analyser
2	Automatic serum analyser
3	Semi-automatic microtome
4	Manual microtome
5	Tissue embeding system
6	Fluorescent Microscope
7	Phase contrast microscope
8	Digital Microscope
9	Sterio-zoom microscope
10	Semi-automatic serum analyser
11	Cryostate

Laboratories:

Sr. No.	Name of Laboratory		
1	Clinical Pathology Lab. – 1		
2	Post graduate Lab 1		
3	Post-mortem room - 1		
4	Histopathology Lab 1		
5	Clinical Service Lab 1		

No. of Master and PhD Students Passed Out from Department:

Sr. No.	Students obtained postgraduate degree	Total No.
---------	---------------------------------------	-----------

1	M.V.Sc.	04
2	Ph.D.	01

Details of PhD / M.V.Sc.Students:

Sr. No.	Name of Students	Title of thesis	Name of Guide	Year of Completion	Degree
1	Dr. A. R. Bhadaniya	Etio-pathological and pro- inflammatory cytokine expression studies on endometritis in buffaloes	Dr. M. C. Prasad	2018	Ph.D.
2	Dr .M.H. Chhatrola	Etiopathological study of respiratory tract infection in broiler chickens in and around Junagadh	Dr. D.T. Fefar	2019	M.V.Sc.
3	Dr . J.M.Chauhan	Studies on proliferation biomarkers in squamous cell carcinoma of bullock horn by immunohistochemistry and its correlation with histopathology	Dr. D.T. Fefar	2019	M.V.Sc.
4	Dr. Tapan Kumbhani	Cytological, histopathological and immunohistochemical studies on canine tumors	Dr. D.T. Fefar	2020	M.V.Sc.
5	Dr. Sakir Mathukiya	Etiopathomorphological studies of ascites syndrome in broiler chicken of Saurastra region	Dr. D.T. Fefar	2021	M.V.Sc.

Photographs of Laboratories



Museum



Clinical Service lab.



Histopathology Lab.



Microscopy lab.

6. Veterinary Parasitology

Faculty profile-

S r. N o.	Name	Designat ion	Email	Phone No.	Join ing Yea r	Qualific ation	Experi ence	Publicat ion (No. of publicat ions)
1	Dr. Binod Kumar	Asst. Professor & Head	drkumarbinod@g mail.com	972556 0977	2012	Ph.D.	9 years	51
2	Dr. B. J. Thakre	Asst. Professor	drbhupendrakum arthakre@gmail. com	951025 3087	2015	MVSc	5 years	33

About the Department:

Since the establishment of College of Veterinary Science and Animal Husbandry, Junagadh in 2008, the department is functioning under the administration of it with the following objectives.

- 1. To impart education in the subject of Veterinary Parasitology to the Diploma in Animal Husbandry, Under Graduate and Post Graduate students.
- 2. To undertake research activities on parasitological problems of livestock.
- 3. To undertake the extension of the subject to the farmers in co-operation with the government departments and agencies concerned.

Department of Veterinary Parasitology is having three laboratories (Entomology & Acarology cum Clinical Parasitology Laboratory, Protozoology cum Molecular Parasitology Laboratory and Helminthology laboratory) which can accommodate 25-30 students at a time to do practical. Laboratories are having all necessary equipment, consumables and teaching aids like audiovisual aid, charts, etc for UG and Diploma studies. For advance research and development Molecular Parasitology Laboratory is well equipped with advance instrumentation. It has facilities for DNA/RNA isolation, Polymerase Chain Reaction (PCR), Recombinant DNA technology, ELISA and digital microscopy. At present, department has developed and standardized the PCR based test for the identification of various haemoparasites such as *Babesia*, Theileria, Ehrlichia, Hepatozoon, Haemobartionella, Trypanosoma and Anaplasma at both genus and species level. Another attractive entity is Parasitology Museum which has more than 50 different kinds of parasite specimens. On need basis, department also organize training programme for veterinary officer, participate in clinical camp, Krishi Mahotshav, etc. As the part of academic activities, faculties of the departments are very active in publications too. Till now 4 books, 5 book chapters, 5 laboratory manuals, 3 training manuals and many scientific publications were made in both national and International Journals.

Research Area

- Epidemiological studies of parasitic diseases in the animals of an area coming under university jurisdiction.
- Research to develop user friendly, more reliable, specific and sensitive test for parasitic disease diagnosis especially haemoprotozoans at field level.
- Immuno-prophylaxis against parasitic diseases.

Research Projects

Completed						
Sr.	Departmental Projects	Period	Funding	Grant (in.	Investigator	
No.	Completed		Agency	Rs.)		
	Technical assistance for	2016-2018	Sakkarbau	75 lakhs		
	wild life health care,		g Zoo		PI- Dr. J. S. Patel	
	diseases diagnosis and		Managem		Co-PI	
	therapeutic management		ent		Dr. V. D. Dodia	
1			Advisory		Dr. D. T. Fefar	
			Society,		Dr.Binod Kumar	
			Junagadh		Dr. B. S. Mathapati	

Achievements

- Dr. J. P. Dube Young Scientist Award2010- Dr. Binod Kumar
- 1st Prize in Best Poster Presentation Award 2017- Dr. Binod Kumar
- Laboratory protocol developed and optimized for identification of *Babesia*, *B. bigemina*, *B. canis*, *B. gibsoni*, *B. cabbali*, *Theileria annulata*, *T. orientalis*, *Theileria equi*, *Ehrlichia spp.*, *Erhlichia canis*, *Anaplasma spp.*, *Anaplasma marginale*, *Hepatozoon spp.*, *H. canis*, *H. felis*, *Haemobartionella felis*, *Trypanosoma evansi* through polymerase chain reaction (PCR).
- Developed LAMP assay for *Trypanosoma evansi* identification.
- Developed and optimized Blood Lysate (BL) methods to reduce the PCR test cost about 92 percent.

Research Publication (current year 2020-21)

- 1. Thakre, B. J., Kumar, B., Brahmbhatt, N. N., Parmar, V. L. and Gamit, K. 2020. Management of scabies in rabbits using Ivermectin. Journal of Veterinary Parasitology, 34(1): 69-70. [NAAS-2.81]
- 2. Thakre, B. J., Kumar B., Brahmbhatt, N. N. 2020. Therapeutic management of demodicosis in a horse. Intas Polivet, 20(2): 262-264. [NAAS-4.79]
- 3. Kumar, B., Manjunathachar, H.V. and Ghosh, S. 2020. A review on *Hyalomma* species infestations on human and animals and progress on management strategies. Heliyon, 6(12): e05675.
- 4. Kumar, B., Maharana, B.R., Brahmbhatt, N., Thkare, B.J. and Parmar, V.L. 2021. Development of a loo mediated isothermal amplification assay based on RoTat 1.2 gene for detection of *Trypansoma evansi* in domesticated animals Parasitology Research, Epub ahead of print 7118 [NAAS-7.64]
- 5. Brahmbhatt, N.N., Kumar, B., Thkare, B.J. and Bilwal, A.K. 2021. Haemato-biochemical characterization of fasciolosis in Gir cattle and Jaffrabadi buffaloes. Journal of Parasitic disease, 1342 [NAAS-4.65]
- 6. Parthasarathi, B.C., Kumar, B., Nagar, G., Manjunathachar, H.V., de la Fuente, J. and Ghosh, S. 2021. Analysis of genetic diversity in indian isolates of *Rhipicephalus microplus* based on Bm86 gene sequence. Vaccines (Basel), 9(3):194 (1-15). [NAAS 2021-10.09]
- 7. Maharana, B. R., Gupta, S., Gupta, S., Ganguly, A., Kumar, B., Chandratre, G.A. and Bisla, R.S. 2021. First Report of molecular and phylogenetic analysis of *Physaloptera praeputialis* in naturally infected stray cats from India. Parasitology Research. Epub ahead of print. PMID: 33893552. [NAAS-7.64]

Media Gallery Photo Gallery

Glimpse of ASCAD training





Glimpse of IDP training



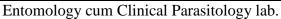




Photographs of Laboratories









Protozoology cum Molecular Parasitology lab.

Dr. Binod Kumar, M.V.Sc., Ph.D. Assistant Professor and Head Department of Veterinary Parasitology College of Veterinary Science and Animal Husbandry Junagadh-362001, Gujarat, India.

Phone : 0285-2670722 Mobile : 9725560977

E-mail : drkumarbinod@gmail.com

Courses offered by the Department (optional/additional information)

UG Programme

Theory and Practical (MSVE-2016)

	y and Tractical (NIS VE- 2010)				
Sr. No.	Course offered	Credits			
٩	Veterinary Parasitology	3+2			
	Theory				
	Unit I : General Veterinary Parasitology				
	Unit II: Trematodes and Cestodes of Veterinary				
	Importance				
	Unit III: Nematodes of Veterinary Importance				
	Unit IV: Arthropods of Veterinary Importance				
	Unit V : Protozoa of Veterinary Importance				
	Practical				
	Unit I : General Veterinary Parasitology				
	Unit II: Trematodes and Cestodes of Veterinary				
	Importance				
	Unit III: Nematodes of Veterinary Importance				
	Unit IV: Arthropods of Veterinary Importance				
	Unit V : Protozoa of Veterinary Importance				

PG Programme

Sr.	Course	Course Title	Credits
No.	No.		
1.	VPA-601	Veterinary helminthology-I	2+1
2.	VPA-602	Veterinary helminthology-II	2+1
3.	VPA-603	Veterinary entomology & acarology	2+1
4.	VPA-604	Veterinary protozoology	2+1
5.	VPA-605	Parasitological techniques	0+2
6.	VPA-606	Clinical parasitology	1+1
7.	VPA-607	Trends in control of livestock and poultry parasites	1+1
8.	VPA-608	Immuno-parasitology	2+1
9.	VPA-609	Parasitic zoonoses	2+0
10.	VPA-610	Parasites of zoo and wild animals	2+1
11.	VPA-611	Malacology	1+1
12.	VPA 691	Master's seminar	1+0
13.	VPA 699	Master's research	20

PhD Programme

		<u> </u>	
1.	VPA 701	Applications of Remote Sensing and Geographic Information	1 + 2
		System in Parasitology	
2.	VPA 702	Molecular Diagnostics and Vaccine Development in Parasitology	2 + 1
3.	VPA 703	Host Parasite Interactions	2+0
4.	VPA 704	Advances in Protozoology	2+1
5.	VPA 705	Advances in Helminthology-I	2+1
6.	VPA 706	Advances in Helminthology-II	2+1
7.	VPA 707	Advances in Entomology and Acarology	2+1
8.	VPA 708	In Vitro Cultivation of Parasites	1+2
9.	VPA 709	Emerging and Re-Emerging Parasitic Diseases	2+0
10.	VPA 710	Bionomics of Parasites	3+0
11.	VPA 711	Environmental Parasitology	1+1
12.	VPA 790	Special Problem	0+2
13.	VPA 791	Doctoral Seminar I	1+0
14.	VPA 792	Doctoral Seminar II	1+0
15.	VPA 799	Doctoral Research	45

8. Veterinary Public Health & Epidemiology

Faculty profile-

Sr. No	Name	Design ation	Email	Phone	Join ing Yea r	Qualific ation	Experi ence	Publica tions
1	Dr.Samiul lakhan H. Sindhi	Associa te Profess or & Head	drsamivet@yaho o.co.in	982576 1113	2010	Ph.D.	11 year	11
2	Dr. J. B. Kathiriya	Assista nt Profess or	jbkathiriya@gma il.com	992461 9719	2006	Ph.D.	15 year	42
3	Dr. Kirit R. Bhedi	Assista nt Profess or	kiritbhedi.vety@ gmail.com	846039 0300	2016	M.V.Sc.	4 year	5

About Department-

. The Department of Veterinary Public Health & Epidemiology was established with theinception of College of Veterinary Science and Animal husbandry in the year 2008. The department is functioning under the administration of College of Veterinary Science and Animal Husbandry, Kamdhenu University, Junagadh. Veterinary public health is a component of public health activities devoted to the application of professional veterinary skills, knowledge, and resources for the protection and improvement of public health. This department provides information and education on zoonotic diseases and steps taken to control and preventzoonotic diseases to the undergraduate, postgraduate students. The department is having latest equipment like PCR, Bio safety cabinet, horizontal gel electrophoresis and well established UG and PG laboratories. This department has already completed 3 research projects.

Research area:

- 1. Zoonoses
- 2. Epidemiology
- 3. Milk and meat hygiene
- 4. Food hygiene and safety
- 5. Environmental pollution and safety
- 6. Fish, Fish Products & Sea food Hygiene

Research Project

	Completed Project							
Sr. No	Name	Duration	Funding agency	Budget	PI & Co PI			
1	Ecological studies of Staphylococcus aureus isolates from poultry meat and associated environment in and around Junagadh district	2018-2019	Junagadh Agricultural University, Junagadh	12405	PI:- Dr.Kirit R Bhedi Co PI: Dr. J. B. Kathiriya & Dr. S. H Sindhi			
2	Seroprevalence of Infectious Bovine Rhinotracheitis (IBR) in Dairy Animals with Reproductive Disorders	2016-2018	Junagadh Agricultural University, Junagadh	12405	PI:- Dr. J. B. Kathiriya&Dr. S. H Sindhi Co PI: Dr. B. S. Mathapati, & Dr. B. B. Javia,			
3	Quality assessment of raw milk samples at the production point	2014-2015	Junagadh Agricultural University, Junagadh	12405	PI :- Dr. S. H Sindhi			

On go	ing					
Sr. No	Name	Duration	Funding agency	Budget	PI & Co PI	
NIL						

Achievement

- Health Care Excellence award "SPECIALIST FOR ANIMAL SCIENCE IN GUJARAT OF THE YEAR (2012) Dr J B Kathiriya
- "Uttam Lekh Award" (Second) for Vernacular articles published in Krishi Gauvidhya (2013-14) Dr J B Kathiriya
- "Uttam Lekh Award" (Second) for Vernacular articles published in Krishi Gauvidhya (2014-15) Dr J B Kathiriya

Publication

Sindhi, S. H., Mathapati, B. S., Parmar, V. L., Marandi, S., Sumankumar, M., Javia, B. B., Ghodasara, S. N., Kathiriya, J. B., Bhedi, K. R. and Patel, J. S. 2020. Prevalence of Campylobacter spp. Isolated from Poultry, Human and Environment in Junagadh District

- of Gujarat, India. *International Journal of Current Microbiology and Applied Sciences*, 9(9): 3319-3326
- Sindhi, S. H., Bhedi, K. R., Kathiriya, J. B. and Ghodasara, S. N. 2020.Crimean Congo Haemorrhagic Fever: An Emerging Tick-borne Metazoonosis. *International Journal of Current Microbiology and Applied Sciences*, 9(6): 2368-2375
- Kathiriya, J. B., Shah, N.M., Patel, J.S., Javia, B.B., Tajpara, M.M., Ghodasara, S.N. and Barad, D.B..2020 Epidemiological surveillance of Dengue fever: An overview. *International Journal of Veterinary Sciences and Animal Husbandry*, 5(6): 01-10
- Kathiriya, J. B., Shah, N. M., Sindhi, S.H., Trangadia, B.J., Tajapara, M.M., Vagh, A.A and Bhedi, K.R. 2020. Transmissible spongiform encephalopathies: Emerging threats. *International Journal of Veterinary Sciences and Animal Husbandry*, 5(6): 64-71
- Kathiriya, J. B., Shah, N. M., Trangadia, B.J., Sindhi, S.H., Javia, B. B. and Ghodasara, S. N.2020. Lateral Flow Assay as a Field Test for Sero-Diagnosis of Brucellosis in Small Ruminants. *The Indian Journal of Veterinary Science & Biotechnology*, 16(2,3 &4): 40-44.

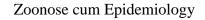
Media Gallary Photo Gallary

U. G. Laboratory











Milk and Meat Hygiene lab



Biosafety Cabinet



Horizontal Laminar Air flow

Contact us

Address

Head of Department:

Dr. S.H. Sindhi M.V.Sc., Ph.D., VPH Associate Professor and Head Mobile No. 9825761113 E. mail- drsamivet@yahoo.co.in

Courses offered by the Department (optional/additional information)

U G Programme Theory and Practical (VCI, MSVE, 2016)

Sr. no.	Course Title	Credit
1	Veterinary Public Health & Epidemiology	3+1
	Theory	
	Unit 1 : Veterinary Public Health & Food Safety	
	Unit 2: Veterinary Epidemiology	

Unit 3: Veterinary Zoonoses
Unit 4: Environmental Hygiene
Practical
Unit 1 : Veterinary Public Health & Food Safety
Unit 2: Veterinary Epidemiology
Unit 3: Veterinary Zoonoses
Unit 4: Environmental Hygiene

PG Programme

Sr. no.	Course no.	Course Title	Credits
1	VPH601	Elements of Veterinary Public Health	1+1
2	VPH 602	Bacterial and Rickettsial Agents of Public Health Significance	2+1
3	VPH 603	Viral, Fungal and Parasitic Agents of Public Health Significance	2+1
4	VPH604	Zoonoses and Public Health	2+1
5	VPH 605	Principles of Food Hygiene and Safety	2+1
6	VPH 606	Food-Borne Infections and Intoxications	2+1
7	VPH607	Meat and Milk Hygiene	2+1
8	VPH 608	Environmental Pollution and Safety	3+1
9	VPH609	Fish, Fish Products and Seafood Hygiene	1+1
10	VPH 610	Bioterrorism and Disaster Management	1+1
11	VPH691	Master's Seminar	1+0
12	VPH 699	Master's Research	20

Ph.D Programme

Sr. no.	Course no.	Course Title	Credits
1	VPH 701	Current Topics in Veterinary Public Health	2+1
2	VPH 702	Emerging and Re-emerging Zoonoses	2+1

3	VPH 703	Quality Control of Animal Food Products	2+1
4	VPH 704	Occupational Health Hazards	2+1
5	VPH 705	Disposal and Recycling of Waste	2+1
6	VPH 706	Biohazards, Biosecurity and Disaster Management	2+0
7	VPH 707	Food Plant Sanitation	2+1
8	VPH 708	Advances in Environmental Pollution Control	2+1
9	VPH 791	Doctoral Seminar I	1+0
10	VPH 792	Doctoral Seminar Ii	1+0
11	VPH 790	Special Problem	0+2
12	VPH 799	Doctoral Research	45

Department of Veterinary Medicine

Faculty profile

Sr	Name	Designati	e- mail	Phone	Joini	Qualifi	Experie	Publicat
N		on			ng year	cation	nce (Year)	(Researc
0.								h paper number)
1	Dr. A. A. Vagh	Associate Professor & Head	dr_vagh@yahoo .co.in	9427739 500	2010	Ph.D	10	15
2	Dr. B. R. Patel	Assistant Professor	drbhavika30@g mail.com	9712941 792	2012	M.V.S c.	08	13
3	Dr. A. K. Bilwal	Assistant Professor	drbhavika30@g mail.com	99135 46926	2016	M.V.S c.	04	16
4	Sh. R. J. Helaiya	Lab. Technicia n	helaiyarajesh10 @gmail.com	9426129 033	2010	B.Sc.(Micro), DMLT	10	

About the Department

The Department of Veterinary Medicine was established with the inception of College of Veterinary Science and Animal husbandry in the year 2008. The department is functioning under the administration of College of Veterinary Science and Animal Husbandry, J.A.U., Junagadh.

Objective:

- 1. To impart education in the subject of Veterinary Medicine to the UG, PG and Polytechnic students.
- 2. To undertake research activities in field of Veterinary Medicine.
- 3. To undertake the extension of the subject to the farmers in co-operation with the Government departments and agencies concerned.
- 4. To provide service at TVCC and Ambulatory Clinic for attending cases of medicine in all species of animals both domestic and wild.

Research Area and Projects Brief

Sr.	Title	Funding	Grant	Principal	Completed
No.		Agency		Investigator/CoPI	

1	Technical assistance	Sakkarbaug	5,68,691/-	Dr. J. S. Patel (PI)	Completed
	for wild life health	Zoo		Dr. V.D. Dodia	
	care, Disease	Management		DI. V.D. Doula	
	Diagnosis and	Advisory		Dr. D. T. Fefar	
	Therapeutic	Society		Du Dinod Immon	
	Management	(B.H		Dr. Binod kumar	
		18303-14)		Dr. B. S. Mathapati	
		10303-14)		-	

Activities/Trainings/Seminars/Workshops

1. Training programe organized und Assistance to States for Control of Animal Diseases scheme (ASCAD)

ASCAD sponsored training programme for Veterinary Officers was conducted. Veterinary Officers were deputed by the Dept. of Animal Husbandry, Gandhinagar to attend the training programmes.

Sr. No.	Title of Training	Type of participants	No. of participants
1.	Recent Advances in Large animal Internal Medicine	Veterinary Officers	07

2. Entrepreneurship training programme

Training programme was organized entitled as "Pet spa and Pet behavioural issues" Under Institutional Development Plan, ICAR on 3rd December, 2018





Achievements

• Best Teacher Award (2017) – Dr J. S. Patel

List of publication

- Patel, B.R.; Kumar, B. and Vagh, A.A. 2019. Clinicotherapeutic management of Theileriosis in gir cows. Ruminant Science. 8(2): 271-272.
- Bilwal, A.K.; Parmar, V.L.; Brahmbhatt, N.N.; Vagh, A.A. and Vasava, A.A. 2020. Clinical presentation and therapeutic management of ivermectin toxicity in German Spitz dog. *Journal of Entomology and Zoology Studies*. 8(1): 1155-1157.

Academic

UG programme

New Syllabus as per VCI (MSVE-2016)

Sr.	Course no.	Course Title	Credits	Semester
1	VMD	Veterinary Medicine	4+1=5	Fourth
		Old Syllabus as per VCI		
Sr. no.	Course no.	Course Title	Credits	Semester
1	VMD-411	Veterinary Clinical Medicine-I	(2+1=3)	VII
2	VMD-412	Veterinary Preventive Medicine-I	(2+0=2)	VII
3	VMD-421	Veterinary Clinical Medicine-II	(2+0=2)	VIII
4	VMD-422	Veterinary Preventive Medicine-II	(2+0=2)	VIII
5	VMD-511	Animal Welfare, Ethics & Jurisprudence	(2+0=2)	IX
6	VMD-512	Zoo/Wild animal, Breeding, Nutrition, Management, and Health care		IX
7	VMD-513	Pet animal Breeding, Management, Nutrition and Health care	(1+1=2)	IX

PG Programme

Sr. no.	Course no.	Course Title	
1	VCM-601	Ruminant Clinical Medicine -I	2+0
2	VCM-602	Ruminant Clinical Medicine -II	2+0
3	VCM-603	Equine Clinical Medicine	2+0
4	VCM-604	Canine And Feline Clinical Medicine	2+0
5	VCM-605	Swine Clinical Medicine	1+0
6	VCM-606	Avian Medicine	1+0
7	VCM-607	Zoo, Wild & Laboratory Animal Medicine	2+0
8	VCM-608	Clinical Diseases Of Animal Species Of Regional Importance	1+0
9	VCM-609	Production Diseases	2+0
10	VCM-610	Diseases Of Animals Caused By Toxicants	1+0

11	VCM-611	Veterinary Forensic Medicine	1+1
12	VCM-612	Clinical Diagnostic Techniques	0+2
13	VCM-613	Veterinary Emergency Medicine	0+2
14	VCM-614	Clinical Practice I	
15	VCM-615	Clinical Practice II	0+3
16	VCM-691	Master's Seminar	1+0
17	VCM-699	Master's Research	20
18	VCM-701	Advances In Gastroentrology	2+0
19	VCM-702	Advances In Cardiopulmonary Medicine	2+0
20	VCM-703	Advances In Neurological And Urological Disorders	2+0
21	VCM-704	Advances In Endocrine And Dermatological Disorders	2+0
22	VCM-705	Advances In Production Diseases	2+0
23	VCM-706	Advances In Paediatrics And Geriatrics	1+0
24	VCM-707	Advances In Veterinary Diagnostics	1+2
25	VCM-708	Advances In Veterinary Therapeutics	1+2
26	VCM-709	Advanced Clinical Practice I	0+2
27	VCM-710	Advanced Clinical Practice II	0+2
28	VCM-711	Advanced Clinical Practice III	0+2
29	VCM-790	Special Problem	0+2
30	VCM-791	Doctoral Seminar I	1+0
31	VCM-792	Doctoral Seminar II	1+0
32	VCM-799	Doctoral Research	45

No. of polytechnic course being offered

Sr. no.	Course no.	Course Title	Credit	Semester
1	AHC-221	Introductory Animal Health Care-I	(2+2=4)	IV
2	AHC-312	Introductory Animal Health Care-II	(2+2=4)	V

Media gallery

Photographs of Laboratories



Clinical Medicine Lab



Blood Gas Analyser



Advanced research Microscope



Digital pH Meter



Automated Hematology Analyzer



Serum Biochemical Analyzer

Clinical services at Hospital &during Clinical camps









Contact Us

Dr. A. A. Vagh

Associate Professor& Head

Department of Veterinary Medicine, Veterinary college,

Junagadh Agricultural University, Junagadh -362001

Phone No.: 9427739500 Email: dr_vagh@yahoo.co.in

9. Veterinary Gynaecology & Obstetrics

Faculty Profile

Sr	Name	Designati	Email:	Mobile	Joini	Qualifica	Experie	Resea
		on			ng	tion	nce	rch
N o.					year		(Year)	papers
1	Dr. K. B. Vala	Associate Professor and Head	drkkvala@gmail. com	9328933 728	2012 (JA U)	Ph.D.	10 + 1 (Other)	25
2	Dr. K. H.Parmar	Assistant Professor	parmarkiran16@ yahoo.co.on	9016617 817	2012 (JA U)	Ph.D.	09	22

About the Department

Department of Veterinary Gynaecology and Obstetrics is one of the key clinical departments of College of Veterinary Science and Animal Husbandry for imparting quality teaching to UG and PG students of veterinary science along with clinical services, research and extension activities.

Department is having various laboratories as per the requirement of Veterinary Council of India for UG and PG teaching viz; Gynaecology lab, Andrology lab, Museum, PG lab with various advance instrumentation which will directly benefit to the livestock owner.

Department is providing advance diagnostic facilities of various infertility and obstetrical problems and treatment to the domestic, pet animals, wild animals and NGOs of Saurastra and Gujarat region since its inception. Last year faculties of this department had treated more than 1000 cases in Gynaecology OPD, ambulatory clinics and clinical camp.

Research Area

- 15. Prevention and control of infertility in dairy animals.
- 16. Improve semen quality
- 17. Embryo Transfer Technology
- 18. Improve fertility in equine

Project Detail

On going							
Sr.	Title of scheme	Duration	Funding	Budget	Principal Investigator		
No.			Agency				
1	Efficacy	f Two Years	State	12405	PI-Dr. K. B. Vala		
	ultrsonography,		Government		Co PI- Dr. D. N. Borkhatariya		
	uterine swab	,			Dr. K. H. Parmar		
	culture an	i l			Dr. R. J. Raval		
	endometrial				Dr. D. T. Fefar		
	cytology fo	r			Dr. D. B. Barad		
	diagnosis	f					
	equine						
	endometritis						

Achievements and List of Research Publications

Awards/ Medals Received by the Faculty/ Students

- 7. Best oral Presentation: Dr. K. B. Vala *et. al.* in National seminar organised by SVSBT from from 16 to 17 December, 2016.
- 8. Best poster presentation: Dr. K. H. Parmar *et. al.* in National seminar organised by SVSBT from from 16 to 17 December, 2016.
- 9. Best research paper presentation award: Dr. K. B. Vala *et. al.* in International seminar organised by ISSAR from 28 to 30 December, 2018
- 10. Best Popular article: Dr. K.H.Parmar was selected as best article in *epashupaln journal* during July, 2020

Other achievements

- Total 03 research recommendations were given for scientific community.
- Diagnosis and Treatment of Animal having Reproductive disorders.
- Prevention and control of infertility in dairy animals.
- Power Point Presentations have been prepared for all units of UG and P.G. courses
- Training of Veterinary Officers and Livestock inspectors (ASCAD).
- Providing Technical expertise at Clinical camps
- Practical manuals of all courses have been prepared.

List of Recent Research Publications(2019-20)

- 23. Vala, K.B., Dhami, A.J., Kavani, F.S., Bhnaderi, B.B. and Parmar, S.C. (2020). Impact of peripartum nutritional supplementation on thyroid hormones, metabolites and reproductive peridata in Jaffarabadi buffaloes. *Indian Journal of Veterinary Science and biotechnology.* 15 (3): 16-20. (NASS Rating -4.47)
- 24. K. H. Parmar, A. J. Dhami, F. S. Kavani, G. B.Solanki, K. S. Murthy. (2019). Seasonal Influence on sexual behaviour of Jaffarabadi buffalo bulls. *Ind. J. Vet Sci. and biotech.* Vol 15 (1): 36-39. (NASS Rating -4.47)
- 25. K. H. Parmar, F. S.Kavani, T. K. Patbandha, S. S. Parikh. (2020). Fresh and Post-Thaw Seminal Attributes of Jaffarabadi Buffalo Bulls. *Ind. J. Vet Sci. and biotech.* Vol 15 (3): 45-48. (NASS Rating -4.47)
- 26. K.H.Parmar, P.H.Tank and F.S.Kavani (2020). Seasonal influence on post thaw seminal attributes and conception rate from semen of Jaffarabadi buffalo bulls. *Indian Journal of Animal Research*. (Online). (NASS Rating -6.20)

Activities/Trainings/Seminars/Workshops organized by Department

3. The five Days Online Vocational Training programme on "Immunological Advancements in Male and Female Fertility" organized by Department of Veterinary Gynaecology & Obstetrics in collaboration with Department of Veterinary Physiology & Biochemistry, College of Veterinary Science and Animal Husbandry, Junagadh Agricultural University, Junagadh under the ages of Institutional Development Plan - ICAR from 1st to 5th September, 2020.

Information of Courses offered Under-graduate Programme (As per VCI MSVE, 2016)

Sr. No.	Course Title	Credit		
1	Veterinary Gynaecology and Obstetrics	2+1		
	Theory			
	Unit 1: Veterinary Gynaecology			
	Unit 2: Veterinary Obstetrics			
	Unit 3: Veterinary Andrology and A. I.			
	Practical			
	Unit 1: Veterinary Gynaecology			
	Unit 2: Veterinary Obstetrics			

Unit 3: Veterinary Andrology, A. I. and Assisted Reproductive	
Techniques	

Post-graduate Programme

Sr. No.	Code	Course Title	Credits
15.	VOG 601	General Gynaecology	3+1=4
16.	VOG 602	Female Infertility	3+1=4
17.	VOG 603	Veterinary Obstetrics	2+2=4
18.	VOG 604	Andrology & Male Infertility	3+1=4
19.	VOG 605	Semen Preservation and Artificial Insemination	2+1=3
20.	VOG 606	Reproductive Biotechnology	2+1=3
21.	VOG 607	Clinical Practice I	0+3=3
22.	VOG 608	Clinical Practice II	0+3=3
23.	VOG 691	Master's Seminar	1+0=1
24.	VOG 699	Master's Research	20

Ph.D. Programme

Sr. No.	Code	Course Title	Credits
18.	VOG 701	Advances in Gynaecology	2+1=3
19.	VOG 702	Advances in Obstetrics	2+1=3
20.	VOG 703	Advances in Andrology	2+1=3
21.	VOG 704	Advances in Reproductive Biotechnology	1+1=2
22.	VOG 705	Advances in Semen Preservation	1+1=2
23.	VOG 706	Clinical Practice I	0+3=3
24.	VOG 707	Clinical Practice II	0+3=3
25.	VOG 790	Special problem	0+2=2
26.	VOG 791	Doctoral seminar I	1+0=1
27.	VOG 792	Doctoral seminar II	1+0=1
28.	VOG 799	Doctoral research	45

Infrastructure Facility and Major Equipment available

Sr. No.	Name of instrument
26.	Phantom box for large and small animal
27.	Trinocular Microscope with digital micro photography
28.	Research Microscope with digital micro photography
29.	Portable ultrasonography machine
30.	Co ₂ incubator
31.	Phase contrast microscope
32.	Steriozoom microscope

33.	IVET Scope
34.	Manual freezing unit
35.	Embryo freezing unit
36.	Calf Puller
37.	Oestrous detector

Photo gallery

<u>Album1</u>: Department of Veterinary Gynaecology and Obstetrics



Museum cum Phantom hall palpation room



Gynaecology Laboratory and Obstetrics room



Andrology Laboratory



Research Laboratory for PG students

Album 2:

Different activities carried out by Department of Veterinary Gynaecology and Obstetrics





Artificial insemination





Caesarean in buffalo in OPD



Foetotomy in buffalo in OPD



Gynaeco-clinical examination OPD

Ultrasonography





Oocytes retrieval process

Pregnancy diagnosis in camel


Album 3: Instruments and diagnostic Facilities available at Department of Veterinary Gynaecology and

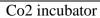






Sqeuze crate







Phantom box

Rear parts Elevator

Contacts Us:

Dr. K. B. Vala,

Associate Professor and Head

Department of Veterinary Gynaecology & Obstetrics, College of Veterinary Science and AH, Junagadh - 2001

Phone: 0285 – 2670722 (530)

Mobile: 9328933728

e-mail: drkkvala@gmail.com

VETERINARY SURGERY AND RADIOLOGY

Faculty Profile

Sr	Name	Designatio	Email:	Mobile	Joini	Qualifica	Experie	Resea
		n			ng	tion	nce	rch
N o.					year		(Year)	papers
1	Dr. S. H. Talekar	Associate Professor	shivaji.talekar@ gmail.com	9833149 004	2013	Ph.D.	13	25
2	Dr. K. S. Gameti	Assistant Professor	kanaksinhgameti 25@gmail.com	9427508 571	2016	M. V. Sc.	5	5

About department:

Department of Veterinary Surgery and Radiology was started in the year 2008 along with the establishment of College of Veterinary Science & Animal Husbandry, in Junagadh Agricultural University at Junagadh. At present, Department of Veterinary Surgery and Radiology is independently functioning in teaching of undergraduate, postgraduate studies in Veterinary Science and Polytechnic Diploma in Animal Husbandry. This department equipped with necessary infrastructure as per VCI norms, audio-visual practical labs etc. used for facilitating leadership development among students. The department co-ordinates with other departments of college regarding clinical services for farmers and pet owners. Farmers and para-vets as well as participation of the faculty members in various extension activities through Krushi Melas, Krushi Mahotsav. The Department of Veterinary Surgery & Radiology was established with the inception of College of Veterinary Science and Animal Husbandry in the year 2008. The department is functioning under the administration of College of Veterinary Science and Animal Husbandry, JAU, Junagadh. The Surgery Department remains vibrant and offers surgical care with specialized and super-specialized facilities under one roof which offers a comprehensive treatment in all surgical illnesses including diagnosis and treatment. The services provided at the Department like, Video Endoscopy both diagnostic & therapeutic, Dental Scaling, Cataract Surgery, Laser Surgery, Ultrasonography, Thermography, Digital Radiography, Continuous Fluoroscopy, Minimally invasive surgery, Emergency trauma care, General surgical emergencies, and Elective surgical / oncosurgical procedures.

Major Achievements of Research & Teaching: --

No. of Master and PhD Students Passed Out from Department M. V. Sc. = 18 Ph. D. = 01 **Recommendations**

Recommendation 1:

Higher incidence of tartar was observed in pre molar teeth, hence it is recommended to veterinarian for through examination of pre molar teeth during oral examination of pet.

Recommendation 2:

The normal VHS for mongrel dogs in range of 8.0 to 11.1v. The deviation from this range may be cardiac abnormalities in mongrel dogs.

Recommendation 3:

Horse rearers are informed that the prevalence of laminitis is higher during winter; hence they are advised to take appropriate care of the hooves.

Awards/Medals Received by the Faculty/Students

- 1. Jignesh V. Vadalia: Best poster presentation award 2016-17
- 2. Gold Medal (Ruminant Surgery Session-2018) of Indian Society for Veterinary Surgery for the paper entitled "Bubaline diaphragm matrix: Development and clinical assessment into cattle abdominal hernia repair"
- 3. Young Scientist Award in 2019 from the Society for Veterinary Science & Biotechnology.

Number of Publications: 86 Research Paper: 18 Books/Chapter in Books: 04

Bulletine:

Research paper Above NAAS rating 6: 10 Research paper below NAAS rating 6: 30

Popular Article: 62

ON GOING TECHNICAL PROGRAMME

- 1 Standardization and application of infrared thermography in musculo-skeletal disorders of horses and dogs.
- 2 Standardization and application of CO2 Laser as alternative technique for surgery of tumours in dogs

ON GO	OING				
Sr. No.	Name	Period	Funding Agency	Budget	PI and Co.PI
1	Standardization and application of infrared thermography inmusculo-skeletal disorders of horses and dogs	2021-2022			PI: Dr. S. H. Talekar Co PI: Dr. K. S. Gameti
2	Standardization and application of CO2 Laser as alternative technique for surgery of tumours in dogs	2021-2022			PI: Dr. S. H. Talekar Co PI: Dr. K. S. Gameti

List of Publication of Current Year:

- 1. Talekar SH1*, Gameti KS2 Surgical management of mandible fracture with interdental
 - wires in a Marwari stallion Intas Polivet (2019) Vol. 20 (II): 401-403.
- 2. SB Swami1*, JS Patel1, SH Talekar2, Binod Kumar3, VL Parmar1, AK Bilwal1, BR

- Patel1Prevalence of Haemoprotozoan Infection in Gir Cattle in and around Junagadh, Gujarat The Indian Journal of Veterinary Sciences and Biotechnology (2019): 10.21887/ijvsbt.15.2.12
- 3. G.B. Solanki1*, F.S. Kavani2, S.H. Talekar3, A.R. Ahlawat3, H.H. Savsani3 and P.M. Gamit1 Seasonal Influence on Sexual Behaviour Score of Gir Bulls International Journal
 - of Current Microbiology and Applied Sciences ISSN: 2319-7706 Volume 8 Number 06 (2019).
- 4. RJ Raval1*, KB Vala2, KH Parmar3, SH Talekar4 Surgical Management of Secondary

Uterine Inertia in Two Bitches IndJ of Vet Sci and Biotech (2019): 10.21887/ijvsbt.15.1.22.

- 5. P.S. Chikhaliya1, A.R. Ahlawat1*, S.H. Talekar1, G.S.P. Solanki2 , J.K. Chaudhary2 and
 - A.D. Verma Effect of Different Concentrations of Taurine on Certain Physico –

Morphological Attributes during Cryopreservation of Gir Bull Semen International Journal

- of Current Microbiology and Applied Sciences ISSN: 2319-7706 Volume 8 Number 05 (2019).
- 6. JV Vadalia1*, PH Tank, VD Dodia, SH Talekar, NR Padaliya, RH Bhatt. Clinical Survey
- on Preputial Prolapse in Gir Bulls IndJ of Vet Sci and Biotech (2020):66-68 Volume 13 (3)
- 7. Khatariya M. D.1, Talekar S. H.*1, Ahlawat AR2, Dodia V.D.1 and Kalaria V.A.3 Clinical Studies of Periodontal Diseases on Haemato-Biochemical, Microbiological and Chemical Analysis of Dental Tartar World Journal of Pharmaceutical and Life Sciences
 - 2020, Vol. 6, Issue 5, 95-101.
- 8. MD Khatariya1, SH Talekar1 *, AR Ahlawat2, VD Dodia1, VA Kalaria3 Periodontal diseases and their surgical management in dogs Ind J of Vet Sci and Biotech (2020): Volume 15 Issue 4 19-23.(April-June 2020) 10.21887/jjvsbt.15.4.4.
- 9. Anil Sharma1*, Y.L. Vyas 2, Vishnudeo Kumar3, P.H. Tank4 and S.H. Talekar5Gross

Morphometric Studies on Thyroid and Adrenal Glands of Jaffarabadi Buffalo during Different Seasons of the Year Indian Journal of Veterinary Anatomy 32 (1): 19-22, June

2020.

- 10. Prasad A, Kumar V, Kumar B (2019). First report of acute bilateral hyphema in a Theileria equi-infected Kathiawari horse. Journal of Equine Veterinary Science 77(6): 72-
 - 74.http://dx.doi.org/10.1016/j.jevs.2019.02.021. [NAAS-6.93]
- 11. Vora SD, Kumar V, Asodiya FA, Singh VK, Fefar DT, Gajera HP (2019). Bubaline diaphragm matrix: development and clinical assessment into cattle abdominal hernia repair. Brazilian Archives of Biology and Technology 62:e19180442. http://dx.doi.org/10.1590/1678-4324-2019180442[NAAS-6.76]

12. Kumar V, Vora S, Asodiya F (2019). Laryngotracheaoesophageal compression due to

giant benign hyperplastic thyroid in a Jaffarabadi buffalo. Buffalo Bulletin 38(4): 673-680.

[NAAS-6.10]

13. Asodiya FA, Kumar V, Vora SD, Singh VK, Fefar DT, Gajera HP (2020). Preparation,

characterization, and xenotransplantation of the caprine acellular dermal matrix.

Xenotransplantation 27(4):e12572.http://dx.doi.org/10.1111/xen.12572 [NAAS-10.72]

14. KumarV (2020). Abdominal intercostal hernia in a cat (Felis domestica). Topics in Companion Animal Medicine 40: 100437.

http://dx.doi.org/10.1016/j.tcam.2020.100437 [NAAS-6.46]

15. Vora SD, Kumar V, Singh VK, Fefar DT, Gajera HP(2020). Bubaline aortic matrix: Histologic, imaging, Fourier transform infrared spectroscopic characterization and application into cattle abdominal hernia repair. Proceedings of the National Academy of

Sciences, India Section B: Biological Sciences 90 (1): 161-

170. https://doi.org/10.1007/s40011-019-01094-w.

16. Kumar V, Vora SD (2019). Abdominal wall repair with bubaline aortic matrix in a goat.

Indian Journal of Small Ruminants 25(2): 255-256 doi: 10.5958/0973-9718.2019.00035.7.[NAAS-5.25]

EXTENSION ACTIVITIES

1 Department of Surgery and Radiology, College of Veterinary Science &A.H., Junagadh Agricultural University, Junagadh successfully organized a Five Day Online Vocational Training on "Advance Diagnostic Techniques in Livestock and Pets" on January 04-08.

2021. The training is being organized under aegis of Institutional Development Plan, Indian

Council of Agricultural Research, New Delhi.

2 All faculties are involved to provide information / advice regarding animal husbandry, care

during illness or after surgical correction, recommendation etc. to animals owners, pet owners and breeders for improvement of their health status.

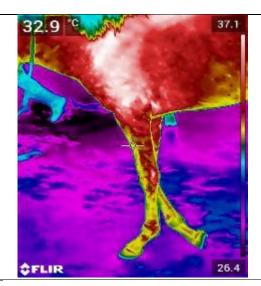
3 During camp or ambulatory clinic, extension activities is carried out at the door step of farmers for betterment of animal's lifestyle.

MEDIA GALLARY

PHOTO GALLARY







RADER OF STREET STREET STREET STREET STREET STREET STREET STREET STREET

જુનાલ કુલે પુરેનાર્વિટીમાં કેટરનર્ટ નિરંભ પાર્ટીયા. કે. ગ્રીને વેરા કો होत्रक्त विकास करते हिन्दित है। बात होता | | क्रिक्त विकास करता हुन्दित है। बात होता | | क्रिक्त विकास करता हुन्दित है। बात होता |

तीन्। सत्ते स्वतंत्राम् () साक्षंत्राम् स्वतंत्राम् स्वतंत्राम् स्वतंत्राम् स्वतंत्राम् स्वतंत्राम् स्वतंत्राम भारतास्त्राम् શે. સક્કેરી કાંગળા ત્રીનું અંદેશન હાર્યું હતું. મેંગલની પ્રયાગમાં કેન્સમેલ પાસે

કાર્યમાં છે. રાજ્યને માર કારાય રાજ્યના મહિની, 1,014(N) (N)ને શાયલમાં બેટ પોતાની નવ ભેતી. આ અંગે છે. જાહેશમાંદ્રે વદાવીયાએ

થી તેવ ત્રેમર તેવ જુવના જાવનું ત્યું ત્રીકે ત્રેમનું કેન્દ્ર સીરવારે એપીઈ નેટરના વેરતની કોલામાં લઈને માર્ચ હતાં. હતું એવરેના કરી પ્રાપ્તાસની પાંક કોલેય દ્વારા એક મોમાં ડાંચી લવેટ કે કેમણા માટે મ્યુટીમારેઓ પ્રમ હીત દેવાં તો હોવું માટે વ્યક્તિ હામાના ફેપ્સનું કરવાં નવાં કે મોપુરાનુર વિવાસ નવે છે. ખૂરી ફાટે માંગ હતું. નોતિ નોક્સલ નહેતું સામેપીનમનું કેર્યન હાં ગામેલા (174 પણ ને કેરિકાની સામે માર્ગાનો પૂર્વ પોલે પણ માટે પૂર્વકીઓન ોન્સીના હાનું મહા મહું તું મારે મહાવાના તરફાં, મિલીએને અંદ્રામાંગા કરવા. જિલ્લા વક્સમાં મારો પ્રાથમિક પૂર્વ હું મદુષ્યાનો સે સદાપાદ, તાલા ભાની હોર્નુ સંદેશના અને હતા મેનમાં સંદેશ દા મૃતિકોનન પર ક્રોપા પને છે અને તેને ફેસ્ટલમ જેશાપા અહીં સરવાર માટે આવે છે. વારો કરે છે. केर्ना अंग्रेस कार्म अवंग्रे

श्री पनि नी चेरनरी अवश्रम भरूनी सर्वर, तकी-महत्रप्रदेश



જુનાગઠની વેટરનરી હોસ્પિટલમાં રાજકોટની "શેલી" નામની ઘોડીની બે કલાક સુધી સર્જરી કરી તેના પેટમાંથી શંકાસ્પદ કેન્સરની ગાંઠ બહાર કાઠવામાં આવી હતી.

જુનાગઢની વેટરનરી હોસ્પિટલમાં બે કલાકની સર્જરી બાદ ઘોડીનાં પેટમાંથી નીકળી કેન્સરની ગાંઠ

જૂનાગઢ કૃષ્યિ યુનિ, માં આવેલી વેટરનરી હોસ્પિટલમાં રાજકોટના અથ પાલકની ધોડીની બે કલાક સર્જરી કરી તબીબોએ "ક્ષેલી" નામની ધોડીનાં પેટમાંથી કેન્સરની સંકારપદ ગાંઠ બહાર કાહી નવજીવન બચ્યું હતું.

રાજકોટના અશ્વ પાલકની ઘોડીની ગાંઠ કાઢી બક્ષ્યું નવજીવન

રાજકોટમાં રહેતા સહકારી આગેવાન સર્જકીથી ઘોડીને નવજીવન મળ્યું હતું. શામજબાઇ ખુટની ''સેલી'' નાચની ઘોડી છેલ્લા મેં માત્રથી વિમાર હતી અને ઘોડીએ ગામના હજારે પશુઓની નિઃગ્રહ સાર બોસાક પણ ભેષ કરી દીધું હતું. આ ઘોડીને સારવાર માટે જુનાગઢ કૃષિ યુનિ. માં આવેલી વેટરનરી હોસ્પિટલમાં લાવવામાં આવી હતી. જયાં તબીબોએ એક્સરે તથા વિદાન, લેબોરેટરી રિપોર્ટ કરાતા ધોડીના પેટમાં આંઠ જેવા મળી હતી. આથી આજે છે. જે.એમ. પટેલ, ડો. જાવિયાએ ઘોડીનું ઓપરેશન કર્યું હતું અને બે કલાકની સર્જરી બાદ ઘોડીના પેટમાંથી શંકાસ્પદ કેન્સરની ગાંઠ હતી. આ

આ વેટરનરી હોસ્પિટલમાં જુદા જુદા ગામનાં હજારો પશુઓની નિ:ગુલ્ક સારવાર કરવામાં આવી છે. દર મહિને ૫૦૦થી વધુ પશુઓ સારવાર માટે આવે છે. જેઓના નિદાન માટે ઈજીટલ એક્સરે, સોનો પ્રાહ્મી, કેન્ટલ કેર યુનિટ, સમિતની સુવિધા ઉપલમ્ય છે. વળી, માળસોની જે રીતે દેખાવ માટે વિવિધ સારવાર કરવામાં આવે છે. તે રીતે વેટરનરી હોસ્પિટલમાં પશુની રૂવાડી, વાળની સુંદરતા સાથે ચામદીના મૂળ દેખાવ માટે બ્યુટીફિકેશન વિભાગ પણ શરૂ કરવામાં આવ્યો છે.

નાજતાતમા 🗆 જરાસવાદ - / સ્વળ તાસતૂદવા

ગકરસંક્રીસિંગો ઉંકતો ગાંગો તીજવામરમાં કસાંતાના કારશે ગુરવારે આખો દિવસ પીજવીસીએસનું તેલ દીકતું હશું હતું. સમગ્ર દિવસ કરિયાન નીજળી ગઢ થનાની 178 કરિયાદી મળી હતી. સાત જગ્યાએ દોશે કસાઈ ગતા બાદ પેવસાના કારતે તીજવાનની તૃદી મળા હતા બને 15 સ્થળે જગ્યાને નૂકશાન થયું હતું. જો કે દર વળતની જેમ આ વર્ષે પક્ષ પીજવીસીએમ દારા એક્સ્ટ્રા સ્ટાકને સ્ટેન્ટ ફ નવામી હતો.

• પતંગની દોરીથી 325 પક્ષીઓ ઘવાયા

મક્તનંકોતિ દરમિયાન સૌથી ત્યુ નુકસાન આકાશમાં ઉદ્યત પંત્રીઓને થાય છે. મક્તકોતિ અને વાસી સહત દરમિયાન બે દિવસમાં આકાશમાં ઉદિતા 325 પક્ષીઓ પત્રગની દોદીથી પદાવા હતા અને કર્યા કાઉન્હેશન ટ્રસ્ટ હાથા તેમની શાયવાય કરવામાં તારા તમના સારવાર કરવામાં આવી હતી. ફુરદના પ્રતિકભાઈએ જજ્ઞાર્લું હતું કે, પતંગની કોરીથી પણતા પશ્ચીઓની સ્કુરવાર પાટે



શહેરમાં છ સ્થળે કન્ટ્રોલરૂમ શરૂ કરાયા હતા અને જુનાગલની લેટરનારી કોલેજના લર્જરી વિભાગના હેડ કો. વડાલિયાના નેતૃત્વમાં 12 તબીબોની ટીગે ભે કિવસ રાજકોટમાં રહી ખડેપળે સેવા આપા હતી અને અનેક પક્ષીઓની સર્જરી હતી.

• ઇમરજન્સી 108માં 152 કોલ નોંધાયા

ભારુઆંક્રોતિના દિવસે ૧૦૬ એન્બ્યુલન્સ સતત દોડતી હતી હતી. દિવસ કરિપિયાન જુકા-જુકા વિસ્તારમાંથી કુલ ૧૬૨ ઠીન થયા હતાં. ૧ડી જવાને કારણ ૧4 લોકો, તેમજ અકસ્માતને કારણે 42 લોકો સબ્લિ કુલ ૧৯૨ લોકોને જુદા જુદા લાગ્ણોશર હોરિયટલમાં ખરીડવામાં આવ્યા હતાં.

કૃષિ.યુનિ. દ્વારા ભાણવડમાં પશુરોગ નિદાન કેમ્પ યોજાયો

જુનાગઢની વેટરીનરી હોસ્પિટલમાં

રાજકોટનાં અથવાલક શામજમાઈ ખૂંટનાં કાટીકારાડી નસલની નવ વર્ષની તાકણ જાતની લોડીને સંકળ સર્જરી દ્વારા નવજીવન બર્લ્યું : પશુ હોસ્પિટલમાં મહાલોની જેમ પશુના વાળ-ફેવારી અને રકીનનો ડેમાવ સુધારળ બ્યુટીકક્લિન સારવારનો પણ પ્રારંમ

प्रयाद्धा स्क्रांग्रिक्सां स्थाप संबंधित्य क्षेत्राचे के साथी स्थापित स्वाप्त प्रकार है। स्थाप संबंधित स्वाप्त प्रकार है। स्थाप संबंधित स्वाप्त संबंधित स्वाप्त स्थाप स्याप स्थाप स्याप स्थाप स्याप स्थाप स कीरात विश्वति एक पासुन्ते प्रत्यविक्त कर्माण्यु कर्माण्यु कर्माण्यु कर्माण्यु विश्वति कर्माण्यु ति ति विश्वति कर्माण्यु कर्मा minimals and inclined to be being a different property of the second party. all transmissions (classific grows) and grand as in applications glover regards of their everythere and even make grove as perfectively above, in Sec on and compare and control over given to proportion and control account of the control of the co eddi - Suite odd ghilai i, montgoadoù ol - ghiba todi nag tar Ideliai soù tido na chilais dui nivega adamed 100 mis.



Caesarean operation in bitch at Veterinary College, Junagadh

An adult stray bitch was !!! brought to Veterinary College Hospital, found with labor condition. Dr Jingnesh Vadaliya, Dr Vineet Kumar and Dr Atul Patel performed a succesful caesarean operation. The bitch had given birth to eight puppies, out of which three were live. Because of in time valuable efforts of Veterinary



Surgeons of Veterinary College performing Caesarean operation

करीकानीपीर्वापर प्रकार हो : मेरजीवी सरवार गरेन प्रकार

વેટરનરી કોલેજમાં પ્રથમ વખત હાથણીને સારવાર અપાઇ

eligical indicate seun ya njedista kupuni enda yeza kuni dari wa ma asat dari ance ki eadEnceparational extensional City. હો. કોમને એ જોતી મામાં હો મેચાં મેમાં હાર્જાની પૈક છે. પણ પત્રે હતા. દારાજપાલન ફ્રાંતોના તો કેમ્પ્રીલંશકાડાણ હો એક્ટાલકોફ્ઇડ જ્યાનું સારેકોનાની શ્રી ચેરાકોકોલોલાસોનો ekidenliyanisat ed phylatoxida. Africana et arard Associal et last વર્ષાની તેમજમાં તુમા કોઇલા ઉત્તરી પોલે હોય बाने क्योरिक संख्यान स्टीर्डानरेड रेडन्डे 4.7 st. de dialerch, i.e.

you in collist factor. Afterpri-codificações à distribución sons on à text stot floridas. डेक्स्प स्टब्स्स, एवं अस्ययं भारती प्रश्तिस्य प्रतिकेशका सम्पन्नी अस्ति हेक्स्स स्टब्स् મે વેરાની કેલેલ્લું અવાર્ટીની કરીને પહિલા કર્ય કેલ્ડિકોન્ડ sunimblek man wazi. Kanak wacesi



દિવ્ય ભાસ્કર

19-Dec-2019 agailata Paga 17

વારંવાર આકરો ચઢતો હોવાથી જુનાગઢ વેટરનરી કોલેજમાં લાવ્યા, એક્સ-રેમાં નિદાન થયું

પાડાનાં હ્દયની સર્જરી કરી કાણુ બંધ કરાયું

MESTER, THE

જુલાન કૃષ્ઠ વૃત્રિકાર્ટિક માટે પેટાની કેટેલ આવે છે. જેવા પોટી સંખ્યાન પિટાર્ટિસ્ટ સમ્પાદ દોઈ, કિલ્લા કાર્ય રહ્યા પણ તેને મારામ પર માનવામાં આવે છે. જેવા કારણ આ સોમાજુભાગોથી લોકો થતું લઇ સારામ સામા આ સે જાનકી હાત્યા પ્રથમ અને પ્રાપ્ત સમારા અને પ્રાપ્ત પ્રથમ અને પ્રાપ્ત સમારા અને પ્રાપ્ત સે સ્થા સ્થા પહિનાથી આદ્રશે માર્તા હોય જેના કહું કે કહ્યાં વારાયા છે અને પાસી Gord એક કરી દી કું હતું. ભારતાં મારાયામાં કે કહ્યાં કે કહે દેવરાની કોલેલ માતે કારવાર સારવા કાઈ અભ્યાનના, સુક્રિકેન



હો અર પેલાન્સ, રિસ્ટીલાર પી. મેર. હોઇના જેટના લાગ્યા પાસ મોડાયું તે તમું કરે આવ્યું. આ ક્લારે સ્ટાઇન કરે હાર આ પાસને પાર્વલોન હેટ છે, પી. દી. દી. લાંક સંભા જેટ, આપી પાસને સર્વારે સ્ટાબનો ને લી. લો. પેલાન્સીમાં પણ દિવસ માટે લાગ્ય હાલ પાસને એક્ટલે અને હોને સાર્ક સ્થાન હતો, તમી બેને સેમદાર, ઉલ્લાનને જોઇના આ અંધે સ

જૂનાગઢ જિલ્લાનાં ઇતિહાસમાં પ્રથમવાર 'કૂતરી'નું સીઝેરીયન

अ श्रीनेश्य (स.स.) निर्मात ડોક્સ્ટોની દેવારાને મારી સફળત **१** (प्रसाने कन सन्त्रे

900 KR 70 K

viniem orii 66-ta sajettu.

experience of the confidence o સારેક સ્પાલાનું મારા પાતું. સાને કરાન ન સામારે દેવા તેનું કો તેના સારે કરો સાને કરત તેમણે માત્ર મુક્તિ અને કેટ રેલી સાને જાઈ. સામા પાતું કે, પ્રેમ કારોના કાર્યાને કરતા ता के भा कुता कर कर का प्रकार के कि अपने की कुता कर का का का कि अपने के किया कि की किया कि किया कि की किया कि किया कि की कि किया कि की कि की



दिया लास्त्र - देवित समायार पत्र

eracksystems, gover













Contact Information

Address:

Dr. Shivaji H.Talekar

Associate Professor and Head

Department of Veterinary Surgery and Radiology

College of Veterinary Science and Animal Husbandry,

Junagadh-362001 (Gujarat State)

Contact No. 0285-2670722 Ext -541

Mobile No. 9833149004,

Email: shivaji.talekar@gmail.com

COURSES OFFERED BY THE DEPARTMENT

Sr. no.	Course no.	Course no. Course Title		Semester	
	A) U.G. Courses યુજીપ્રોગ્રામથી યરીઅને પ્રેક્ટિકલ (વી.સી.આઈ. એમએસવીઈ, ૨૦૧૬ મુજબ)				
1	VSR-411 General Veterinary Surgery, Anaesthesiology and Diagnostic Imaging		2+2=4	VII	
2	VSR -421	2+1=3	VIII		

3	VSR -511	Veterinary Orthopaedics and Lameness	1+1=2	IX
4	VSR	Veterinary Surgery & Radiology Theory and Practical Unit - 1 General Veterinary Surgery Unit - 2 Veterinary Anaesthesiology Unit - 3 Veterinary Diagnostic Imaging Techniques Unit - 4 Regional Surgery – 1 Unit - 5 Regional Surgery – 2 Unit - 6 Orthopedic and Lameness	2+1=3	NewVCI
		B) P.G. Courses પીજીપ્રોગ્રામ		
1	VSR-601	Principles of surgery	2+0=2	
2	VSR-602	Clinical practice – i	0+3=3	
3	VSR-603	Clinical practice – ii	0+3=3	
4	VSR-604	Small animal anaesthesia	2+1=3	
5	VSR-605	Large animal anaesthesia	2+1=3	
6	VSR-606	Diagnostic imaging techniques	2+1=3	
7	VSR-607	Veterinary ophthalmology and dentistry	1+1=2	
8	VSR-608	Small animal soft tissue surgery	2+1=3	
9	VSR-609	Large animal soft tissue surgery	2+1=3	
10	VSR-610	Orthopaedic and limb surgery	2+1=3	
11	VSR-691	Master's seminar	1+0=1	
12	VSR-699	Master's research	(20)	
		C) Ph.D. Courses પીએચડીપ્રોગ્રામ		
1	VSR-701	Clinical surgical practice – i	0+2=2	
2	VSR-702	Clinical surgical practice – ii	0+2=2	
3	VSR-703	Clinical surgical practice – iii	0+2=2	
4	VSR-704	Anaesthesia of wild and laboratory animals	1+1=1	
5	VSR-705	Advances in anaesthesiology	2+1=3	
6	VSR-706	Advances in diagnostic imaging techniques	2+1=3	
7	VSR-707	Neurosurgery	2+1=3	
8	VSR-708	Experimental surgical techniques in animals	1+1=2	
9	VSR-789	Special problems in anaesthesia	0+2=2	
10	VSR-790	Special problems in surgery	0+2=2	
11	VSR-791	Doctoral seminar i	1+0=1	
12	VSR-792	Doctoral seminar ii	1+0=1	

13	VSR-799	Doctoral research	45			
	D) Polytechnic Courses					
1	VSUR-311	Minor Veterinary Surgery	2+1=3			

VETERINARY CLINICAL COMPLEX

Faculty Profile:

	cuity 1 Tollie	•		1			ı	
S r. N o	Name	Designatio n	E-mail	Mobile No.	Joini ng Year	Qualific ation	Experi ence	Publica tion (Resea rch paper in No.)
1	Dr. R. H. Bhatt	Associate Professor & Head	drrhbhatt@yah oo.com, drrhbhatt@gma il.com	987968 7630	2018	Ph. D.	11 years	30
2	Dr. J. V. Vadalia	Assistant Professor	dr.jvvpatel@g mail.com	898095 7065	2012	Ph. D.	9 years	12
3	Dr. R. J. Raval	Assistant Professor	rupeshraval@re diffmail.com	942748 8263	2012	Ph. D.	14 years	33
4	Dr. Joice P. Joseph	Assistant Professor	joicepjoseph1 @gmail.com	982492 8145	2012	Ph. D.	9 years	24
5	Dr. N. R. Padaliya	Assistant Professor	drnrpadaliya@ yahoo.in	942869 8690	2016	M.V.Sc	5 years	2
6	Dr. V. D. Dodia	Assistant Professor	dr.vaibhavsinh @gmail.com	777794 4933	2015	M.V.Sc	6 years	10
7	Dr. V. L. Parmar	Assistant Professor	dr.vijayvets@y ahoo.com	955803 1313	2015	M.V.Sc	6 years	21
8	Dr. N. N Brahmbha tt	Assistant Professor	brahmbhattnili ma92@gmail.c om	990969 5679	2016	M.V.Sc	4 years	6

About the Department:

Veterinary Clinical Complex (VCC) is working for clinical teaching, diagnosis and treatment of animals through its different units. The VCC is a premier center for treatment of animals and serve as a referral Veterinary Clinic for Saurashtra region with main aim to train students to achieve academic excellence and become successful veterinarians.

The Under Graduate programme at College of Veterinary Science and Animal Husbandry, JAU, Junagadh includes basic and applied training in handling of clinical cases and to undertake diagnostic procedures, evaluation and interpretation of laboratory results, correlating them with clinical findings for proper diagnosis, treatment and prediction of prognosis.

Veterinary Clinical Complex gets large number of clinical cases of small and large animals which provides ample teaching material for undergraduate students. The location of different units of Veterinary Clinics and various clinical departments at one place has provided a well-integrated and coordinated approach to the diagnosis and treatment of diseases in small and large animals. About 10,000 clinical cases of various animal species per year pertained to medicinal, gynecological, surgical are getting treatment. Along with these 4,000 samples are analyzed for clinical diagnosis related to pathological, microbiological, parasitological and biochemical investigations. In addition, X-ray investigations and Ultrasound scans are also routinely performed.

Diagnostics facilities provides a highly efficient, personalized diagnostic service to clinicians, particularly in clinical pathology, biochemistry, bacteriology, parasitology etc. for diagnosis of various affections and control of animal diseases. In addition to efficient functioning of Veterinary Hospital, departments also provides hands on training to undergraduate and postgraduate students; coordinate internship programme, provides regular ambulatory service to rural areas; organize training courses for the field Veterinarians and animal owners; organize clinical camp etc. Along with these mass communication through radio, television and printed literature are also carried out. The Hospital has gained popularity not only in the city, but the cases are referred from the nearby districts also. In Veterinary Clinical Complex, state of art instruments like digital research microscope, phase contrast microscope, serum analyzer, haemato-analyzer, urine analyzer, centrifuge machine, incubator etc. are routinely used for the diagnosis of various diseased condition in animals by analysis of different samples. At Veterinary Clinical Complex, diagnostic facilities like digital xray machine, ultrasonography, thermography, endoscopy, ECG etc. are used for diagnosis of various affections in animals while treatments of small and large animals are taken care at different OPD wards like Small and Large animals medicine OPD wards. Small and Large animals Surgery OPD wards, Gynaecology and Obstetrics wards, small and large animals operation theatre and Equine operation theatre.

Research Area:

Various field of Diagnosis and treatment of animals related to Veterinary Medicine,
 Veterinary Surgery & Radiology as well as Veterinary Gynaecology and Obstetrics

Research Project:

Contin	Continue								
Sr. No.	Name	Period	Funding Agency	Budget	PI and Co-PI				
1	ICAR scheme (ELU) "Clinical Complex" (BH-2348)	2012-13	ICAR	36 Lakhs	PI : Dr. R. H. Bhatt				
2	ICAR Scheme- (ELU) "Pet (Pups) Production/ Pet spa/ Pet boarding" (BH-2351)	2015-16	ICAR	50 Lakhs	PI : Dr. R. H. Bhatt Co-PI: Dr. R. J. Raval & Dr. Joice Joseph				

Achievement:

- ISVS Best poster presentation award (2011) Dr. R. H. Bhatt
- ISVS Appreciation certificate (2012) Dr. R. H. Bhatt

- Academic Brilliance Award (2014) Dr. R. H. Bhatt
- Best article in Gaudarshan guide periodical (2017) Dr. R. H. Bhatt
- ISVS Best oralpaper presentation award (2018) Dr. R. H. Bhatt
- ISVS Best poster presentation award (2018) Dr. R. H. Bhatt
- ISVS Appreciation certificate (2018) Dr. R. H. Bhatt
- ISBD Best oral paper presentation award (2019) Dr. R. H. Bhatt
- ISBD Best poster presentation award (2019) Dr. R. H. Bhatt
- Certificate of Excellence in Peer reviewing (2020) Dr. R. H. Bhatt
- Best Oral Paper Presentation Award-SVSBT(2016) Dr. R. J. Raval
- Best Poster Presentation Award-SVSBT (2016) Dr. R. J. Raval
- Best Research Paper Presentation Award ISSAR(2018)-Dr. R. J. Raval
- Best Oral Paper Presentation Award -SVSBT(2019) Dr. R. J. Raval
- Outstanding Faculty Award- VISTA (2020)-Dr. R. J. Raval
- Second price "Online paper Competition"- College of Veterinary Science & A.H., JAU, Junagadh (2020)- Dr. V. L. Parmar
- Second price "Online paper Competition"- College of Veterinary Science & A.H., JAU, Junagadh (2020)- Dr. V. D. Dodia

Research Paper Published:

- 1. Usadadiya, P. M., Bhatt R. H., Bhadaniya, A. R., Dodia, V. D., Gameti, K. S.2020. Clinical Epidemiology of Fractures in Dogs: A Retrospective Study. *International Journal of Current Microbiology and Applied Sciences*, 9(9): 1097-1100. (NASS Rating -5.38)
- 2. Tank, D. P., Bhatt R. H., Dodia, V. D., Vadalia, J. V., Padaliya, N. R. 2020. Epidemiological Status of Lameness in horses: A Retrospective Study. *International Journal of Current Microbiology and Applied Sciences*, 9(9): 681-687. (NASS Rating -5.38)
- 3. Vadalia, J.V., Tank, P.H., Dodia, V.D., Talekar, S.H., Padaliya, N.R., Bhatt, R.H. 2020. Clinical Survey on Preputial Prolapse in Gir Bulls. *Indian Journal of Veterinary Science and Biotechnology*, 15 (3): 66-68. (NAAS Rating 5.58)
- 4. Raval, R.J., Singh, V.K., Vala, K.B., Dhami, A.J. and Kavani, F.S. 2020. Effect protected nutrients supplementation on Follicular activity and hormone levels in prepubertal Jaffrabadi buffalo heifers. *Ruminant Science*, 9(1):71-76. (NAAS Rating 5.00)
- 5. Raval, R.J., Dhami, A.J., Kavani, F.S. and Vijyeta, H.P. 2020. Interrelationships between ovarian dynamics and blood plasma profile in double Ovsynch treated Jaffrabadi heifers and buffaloes. *Indian Journal of Veterinary Science and Biotechnology*, 16(2, 3, & 4): 30-34. (NAAS Rating 5.58)
- 6. Raval, R.J., Parmar, K.H., Dhami, A.J., &Kavani, F.S. 2021. Ovarian Follicular Dynamics, and Hormonal and Biochemical Profile in Post-Pubertal and Postpartum Jaffrabadi Buffaloes. *Indian Journal of Veterinary Science and Biotechnology*, 17(1): 26-30. (NAAS Rating 5.58)
- 7. Brahmbhatt, N.N., Kumar B., Thakre, B. J., Bilwal, A.K. 2021. Haemato-biochemical characterization of fasciolosis in Gir cattle and Jaffrabadi buffaloes. *Indian Journal of Veterinary Science and Biotechnology*, 17(1): 26-30. (NAAS Rating 5.58)

Media Gallery Photo Gallery



Large animals Medicine OPD



Small animals Medicine OPD



Caesarian in buffalo



Gynaecological examination



Treatment of dog in the medicine ward



Surgical management of small animals



Diagnostic facilities at VCC







Surgical management of various affections in large animals





Diagnosis of various disorders with radiography and endoscopy





Ultrasonography in small and large animals

Contact Us Address:

Dr. R. H. Bhatt

Associate Professor & Head Veterinary Clinical Complex

College of Veterinary Science & A.H.

Junagadh- 362 001

Mobile No.: 9879687630

Email: drrhbhatt@yahoo.com, drrhbhatt@gmail.com

Courses offered by the Department (optional/additional information)

U. G. Programme

Theory and Practical (As per VCI, MSVE, 2016)

Sr. No.	Course offer	Credit
1	Veterinary Clinical Practice-I (Third Year)	0+1
2	Veterinary Clinical Practice-II (Fourth Year)	0+6

10. ANIMAL GENETICS & BREEDING

Faculty Profile

Sr	Name	Designatio	Email:	Mobile	Joini	Qualifica	Experie	Resear
		n			ng	tion	nce	ch
N					year		(Year)	papers

0.								
1.	Dr. A. R.	Assoc.	dranshuahlawa	9023894	2006	PhD,	18	45
	Ahlawat	Prof. &	t@gmail.com	549		MVSc		
		Head	_					
2.	Dr. A. D.	Assist.	ankita.d_verm	9586362	2016	M.V.Sc.	05	08
	Verma	Prof.	a@yahoo.in	621				

About Department

The Departmental Faculty is involved in the teaching of Old VCI and New VCI undergraduate, postgraduate as well as Polytechnic courses. For the purpose of easy understanding and quick learning, many educational videos, educational charts have been prepared. The laboratories of the department are equipped for daily and regular experimental demonstration purposes. For a convenient and interesting presentation, each topic is taught through power-point presentations, charts, videos and other audio-visual aids. Students are given hands-on training whenever required. The instructional guide for undergraduate students and students covering major areas of postgraduate subject are designed for their easier and better study. The department has maintained quality in teaching and research since its inception. Modern devices such as thermal cycler, real time PCR cycler, gel electrophoresis, two-dimensional gel electrophoresis, trinocular microscope, Mili-Q water system, BOD incubator, portable centrifugal machine, etc. In addition to the undergraduate and postgraduate laboratories in the department, there is a computer lab of 30 nos. witgh

Research Area

- 1. Studies on various factors affecting milk yield in Gir and Jafarabadi Buffalo.
- 2. Studies on Factors Affecting First Lactation Milk Yield
- 3. Principal Component Analysis
- 4. Studies on polymorphisms of A-1A-2 gene, DRB-2 gene, characterization of interleukin gene,
- 5. Sire Evolution Studies on Gir Bull
- 6. Studies on Genetic Polymorphisms of Keratin Intermediate Filament and Growth Hormone Gene in Ship Breeds of Gujarat.
- 7. Regression Equation for Prediction of Milk Yield in Gir Cattle.

Research Project

Comp	oleted				
Sr. No.	Title of scheme	Duration	Funding Agency	Budget	Principal Investigator
1.	Molecular characterization of A1 and A2 \(\beta \)-Casein genes in Gir cattle	2016-2018	JAU		PI- Dr. A. R. Ahlawat CO-PI Dr. Ankita D. Verma Dr. R. S. Tomar
2.	Molecular characterization of DRB3 gene in Gir cattle	2016-2018	JAU		PI- Dr. A. R. Ahlawat CO-PI Dr. Ankita D. Verma Dr. K. S. Murthy
3.	Principal component analysis to predict the life time milk yield using first lactation traits in Gir cattle.	2016-2018	JAU		PI- Dr. A. R. Ahlawat CO-PI Dr. Ankita D. Verma Dr. N. K. Rankaja
4.	Molecular characterization of Toll-Like Receptor-4 (TLR-4) gene in Jaffarabadi buffalo (Bubalus bubalis)	2012-2014	JAU		PI – Dr. G. S. Sonwane Co-PI Dr. V. B. Dongre Dr. P. H. Vataliya
5.	"Molecular Charecterization of Interleukin-8 (Il-8) gene in Jaffarabadi Buffalo (Bubalus Bubalis)."	2012-2014	JAU		PI - Dr. V. B. Dongre Co-PI: Dr. G. S. Sonawane, Dr. P. H. Vatliya

On-G	oing				
Sr. No.	Title of scheme	Duration	Funding Agency	Bud get	Principal Investigator
1.	Efficacy of Artificial Neural Network for Milk Prediction in Jaffarabadi Buffaloes.	May – 2020 to May-2021	JAU		PI: Dr. A. R. Ahlawat Co-PI: Dr. Ankita D. Verma, Dr. M.D. Odedra, Dr. V. V. Gamit, Dr. B.D. Savalia
2.	Efficacy of deep leaning meta -architecture for identification of Gir cattle	May – 2020 to May-2022	JAU		PI: Dr. A. R. Ahlawat Co-PI: Dr. Ankita d. Verma, Dr.M.D. Odedra, Dr. VV Gamit, Dr. DJ Patel
3.	Relative gene expression of Interferon tau stimulated genes in Jaffarabadi Buffalo	starting from May - 2020	JAU		PI: Dr. A.D. Verma Co-PI: Dr. A. R. Ahlawat, Dr. R.J. Raval, Dr.B.D. Savlia, Dr.D.B. Barad
4.	Genetic variation at Prolactin Rsa-I locus in Gir Cattle	Starting from May - 2020	JAU		PI: Dr. A.D. Verma Co-PI: Dr. A. R. Ahlawat, Dr. B.D. Savlia, Dr. J. K. Chaudhary

Achievement

- Best Paper Presentation Award (2020) Dr. A. R. Ahlawat
- Most Innovative Article Award (2020) Dr. A. R. Ahlawat
- Best Scientist Award (2020) Dr. A. R. Ahlawat

List of Recent Research Publications

- 1. P. S. Chikhalia, A.R. Ahlawat, G.S. Solanki, R.J. Raval, K.B. Vala and A.D. Verma, Physical Seminal Attributes of Gir Bull Semen, Int.J.Curr.Microbiol.App.Sci.2018.7(7): 1152-1159.
- 2. P.S. Chikhaliya, A.R. Ahlawat, V.K. Singh, H.P. Vijyeta, M.D. Odedra and K.B. Vala Effect of Different Concentrations of Taurine on Certain Biochemical Parameters During Cryopreservation of Gir Bull Semen, Int.J.Curr.Microbiol.App.Sci.2018.7(7): 1441-1447.

- 3. B.A. Pata, M.D. Odedra, A.R. Ahlawat, H.H. Savsani and T.K. Patbandha Survey on Housing and Feeding Practices of Buffaloes Owners in Junagadh and Porbandar District of Gujarat, Int.J.Curr.Microbiol.App.Sci.2018.7(8): 1195-1202.
- 4. B.A. Pata, M.D. Odedra, A.R. Ahlawat, H.H. Savsani and T.K. Patbandha and M.P. Sarma Survey on Socio Economic and Milking Patterns of Buffaloes Owners in Junagadh and Porbandar District of Gujarat, Int.J.Curr.Microbiol.App.Sci.2018.7(8): 1203-1212.
- 5. Naseer A. Baba, Manjit Panigrahi, Ankita D. Verma, Abdul Sadam, Sourabh Sulabh, Supriya Chhotaray, Subhashree Parida, Narayanan Krishnaswamy, Bharat Bhushan. Endometrial transcript profile of progesterone- regulated genes during early pregnancy of Water Buffalo (Bubalus bubalis). (2019), 54 (1), 100-107.
- 6. K. B. Savalia, A. R. Ahlawat, V. V. Gamit, S. S. Parikh and A. D. Verma Recently Recognized Indigenous Cattle Breeds of India: A Review, Int. J. Curr. Microbiol. App. Sci. 2019.8 (12): 161-168.

Media/ Photo Gallery



Departmental classrooms



Molecular Laboratory - II



Animal Cytogenetics Laboratory



Cold Room



Mili-Q Water System



Molecular Laboratory - I



Computer Lab

Contact Us: Address:

Dr. A. R. Ahlawat

Associate Professor & Head

Department of Animal Genetics & Breeding

College of Veterinary Science & A.H., Junagadh

District: Junagadh, Gujarat

Phone: 0285-2670722(231 EXT.)

Mobile: 9023894549

E-mail: dranshuahlawat@gmail.com, dranshu@jau.in

Courses offered by the Department (optional/additional information) Under-graduate Programme (As per VCI MSVE, 2016)

Sr. No.	Course Title	Credit
1.	Animal Genetics & Breeding	3 + 1 = 4
	Theory	

Unit 1: Biostatistics and comp	outer application
Unit 2: Principle of Animal ar	nd Population Genetics
Unit 2: Principal of Animal Br	reeding
Practical	
Unit 1: Biostatistics and comp	outer application
Unit 2: Principle of Animal ar	nd Population Genetics
Unit 2: Principal of Animal Br	reeding

As p	As per Old VCI						
Sr. No.	Course no	Course Title	Credit	Semester			
1.	AGB-111	Biostatistic and computer application	2 + 1 = 3	First			
2.	AGB - 121	Principle of Animal and Population Genetics	2 + 1 = 3	Second			
3.	AGB-311	Livestock and poultry breeding	2 + 1 = 3	Third			
4.	VMD - 215	Zoo / Wild Animal Breeding Management,	1 + 1 = 2	Ninth			
		Nutrition and Health Care					
5.	VMD - 215	Pet Animal Breeding, Management, Nutrition and	1 + 1 = 2	Ninth			
		Health Care	1 + 1 - 2				

Under-graduate Programme:

Sr. No.	Course no	Course Title	Credit
1	AGB-601	Animal Cytogenetics and Immunogenetics	2+1=3
2.	AGB-602	Molecular Genetics in Animal Breeding	2+1=3
3.	AGB-603	Population and Quantitative Genetics in Animal Breeding	2+1=3
4.	AGB-604	Selection Methods and Breeding System	3+1=4
5.	AGB-605	Biometrical Techniques in Animal Breeding	3+1=4
6.	AGB-606	Conservation of Animal Genetics Resources	2+0=2
7.	AGB-607	Cattle and Buffalo Breeding	2+1=3
8.	AGB-608	Small Farm Animal Breeding (sheep, goat, swine and	2+0=2
		rabbit)	
9.	AGB-609	Poultry Breeding	2+1=3
10.	AGB-610	Laboratory Animal Breeding	1+0=1
11.	AGB-691	Master's seminar	1+0=1
12.	AGB-699	Master's research	20

Ph.D. Programme:

Sr. No.	Course no	Course Title	Credit
1	AGB-701	Recent advances in animal genetics	2+0=2
2.	AGB-702	Recent Trends in Animal Breeding	2+0=2
3.	AGB-703	Advances in Biometric Genetics	2+1=3
4.	AGB-704	Advances in Selection Methodology	2+1=3
5.	AGB-705	Bioinformatics in Animal Genetics and Breeding	2+0=2

6.	AGB-706	Advances in molecular cytogenetics	2+0=2
7.	AGB-707	Utilization of non-addictive genetics variants in farm	2+1=3
		animals	
8.	AGB-791	Doctoral Seminar-1	1+0=1
9.	AGB-792	Doctoral Seminar-2	1+0=1
10.	AGB-799	Doctoral Research	45

11. ANIMAL NUTRITION

Faculty Profile

Sr.n o.	Name	Designa tion	E-mail	phone	Joini ng year	qualificati on	experie nce	publica tion
1	Dr. H. H. Savsani	Assoc. Professo r & Head	hhsavsani@ja u.in	9427502 728	2013	Ph.D.(Ani mal Nutrition)	8 years	70
2	Dr. Jignesh A. Chavda	Assistan t Professo r	drjignesh86@gmail.com	9978058 887	2016	M.V.Sc.(A nimal Nutrition)	4.5 years	11
3	Ankur m desai	Livestoc k inspecto r	ankurd740@g mail.com	8511292 876 6351217 843	2008	LI,DME	13 years	-

About Department

The Department of Animal Nutrition was established in 2008 for the purpose of teaching and research in the field of Animal Nutrition to undergraduate and postgraduate students. This subject is useful and important in veterinary nutrition, veterinary medicine and disease prevention. The department has maintained quality in education and research since its inception. Modern devices such as artificial rumen, bomb calorimeters, infrared spectroscopy, fiber-protein-fat analyzers and competent professors have always fascinated postgraduate students. The main topics of research are rumen protected feed additives, *in vitro* digestibility, non-conventional feed resources, utilization of herbal compounds etc. The department have well established analytical laboratory for undergraduate and postgraduate experiments.

Research Area

- 1 Rumen protected feed additives
- 2*In vitro* digestibility
- 3 Non conventional feed resources
- 4Utilization of herbal compounds

Achievements:

Dr. H. H. Savsani

- 1 Best Ph.D. thesis award 2012
- 2 Best Gujarati Article- 2013
- 3 Young scientist award 2016
- 4 Best poster presentation award 2018
- 5 Best oral presentation award 2018
- 6 Best Gujarati Article- 2019
- 7 Best poster presentation award 2019
- 8 Best Paper Presentation award -2020

Dr. J. A. Chavda

- 1 Best poster presentation award 2018
- 2 Best oral presentation award 2019
- 3 Best poster presentation award 2019
- 4 Best Paper Presentation award -2020

RESEARCH PUBLICATION

- Ramesh J Padodara, Tapan R. Kumbhani, Vinay A. Kalaria, Vivek Singh, Harish H. Savsani, Vijay M. Mehta 2020 A study of histochemical distribution in full term placental cotyledon of Gir cows and Jaffrabadi buffaloes International Journal of Livestock Research International 11(2):94-97
- S. P. Trivedi, S. S. Patil, D. D. Garg, H. H. Savsani, M. M. Pawar, V. K. Singh, J. A. Chavda and P. C. Boradiya 2020 Effect of dietary supplementation of organic chromium on carcass characteristics and haemato-biochemical profile in Broiler chickens International Journal of Livestock Research International 10(9):105-112
- Karmakar Neha Debasish and Sudhanya 2020 Essential oils as a feed additive in poultry Poultry punch- Monthly poultry magazine National
- Ramesh J Padodara, Hardeep P Vijyeta, Suryakant S Parikh, Arjun B Odedra, Harish H Savsani, Vijay M Mehta 2020 Gross-morphological studies on placenta and fetal cotyledons of Gir cows and Jaffrabadi buffaloes. Indian Journal of Veterinary Anatomy National32(2):82-83
- A S Patel, A R Bariya, S N Ghodasara, J A Chavda, S S Patil 2020 Total carotene content and quality characteristics of pumpkin flavoured buffalo milk Heliyon

 International 6(7):E04509

Media gallery Photo Gallery



Feed & Fodder analysis Lab.– 1



Energy Metabolism Lab.– 1



Feed technology Lab.- 1





ANSICON-2018

ANSICON-2018







ANSICON-2018



IDP-ANN-2021



IDP-ANN-2021



IDP-ANN-2021

Contact detail:

Adress-

Dr. H. H. SAVSANI
M.V.Sc., Ph.D., Animal Nutrition,
Associate Professor and Head,
Mobile No. 9427502728,
Email: hhsavsani@jau.in
Department of Animal Nutrition
Vetarnary college.
J.A.U.-Junagadh,362001(Gujarat)

Courses offered at UG /PG/Polytechnic:

A) No. of UG courses being offered:

New S	New Syllabus as per VCI (MSVE- 2016)							
Sr. no.	Course Ti	Credits	Year					
1	Animal Nu	ntrition	3+1=4	Second				
Old S	Old Syllabus as per VCI							
Sr. no.	Course no.	Course Title	Credits	Semester				
1	ANN-111	Principles of Animal Nutrition & Feed Technology	2+1=3	I				
2	ANN-121	Applied Animal Nutrition -1(Ruminants)	2+1=3	II				
3	ANN-211	Applied Animal Nutrition -2(Non ruminants Poultry and Laboratory animals)	2+1=3	III				

B) P.G. Courses:

Sr.	Course	Course Title Animal Nutrition – Energy and Protein				
-	no. ANN 601					
2	ANN 602	Animal Nutrition – Minerals, Vitamins and Feed Additives	3+1			

3	ANN 603	Feed Technology	1+1
4	ANN 604	Feed conservation, storage and quality control	2+2
5	ANN 605	Ruminant nutrition	2+1
6	ANN 606	Non-ruminant nutrition	1+1
7	ANN 607	Nutrition of companion/laboratory, wild and zoo animals	2+1
8	ANN 608	Research techniques in animal nutrition	1+3
9	ANN 609	Non conventional feed stuff and toxic constituents/ anti metabolites in animal feedstuff	2+1
10	ANN 691	Master's seminar	1+0
11	ANN 699	Master's research	20
12	ANN-701	Modern concepts of feeding ruminants and forage utilization	3+0
13	ANN-702	Modern concepts of feeding monogastric animals	2+0
14	ANN-703	Nutrition and rumen fermentation	1+1
15	ANN-704	Advances in micronutrients	1+0
16	ANN-705	Advanced techniques in nutrition and research	1+2
17	ANN-706	Advances in feed technology	1+1
18	ANN-707	Clinical Nutrition	1+1
19	ANN-708	Nutrient and Drug interaction	2+0
20	ANN-709	New feed resources and toxicants in animalfeeding	2+0
21	ANN-791	Doctoral Seminar-I	1+0
22	ANN-792	Doctoral Seminar – II	1+0
23	ANN-799	Doctoral Research	45

12. LIVESTOCK PRODUCTION MANAGEMENT

Faculty Profile

Sr. No	Name	Designation	Qualific ation	Email	Phone	Joining Year	Experie nce	Publi cation
1	Dr.M.D.O dedra	Associate Professor &Head	Ph.D. (L.P.M)	drmdodedra7 2@gmail.com	957483 9225	1995	26 year	19
2	Dr. V. V. Gamit	Assistant Professor	M.V.Sc. (L.P.M)	vimmy.rouge @gmail.com	960128 6083	2015	6 year	11

3	Dr.Mrs.Kri shna C. Gamit	Assistant Professor	M.V.Sc. (L.P.M)	krishna29692 vet@gmail.co m	909927 2603	2016	4 year	05
4	Mr.V.M. Kodiyatar	Laboratory Technician	B.Sc.	vikramkodiya tar49@gmail	971263 8713	2011	11 year	-

About Department:

This department has become functional from 2008-09 and at present it is accommodated in College of Veterinary Science & A.H. building at J.A.U. campus, Junagadh. Currently department is active in teaching of the U.G., P.G and Ph.D students in the subject of livestock production Management. Department has very good facility of equipment and instruments to impart practical knowledge to students. Modern devices such as somatic cell counters, mastitis detectors, egg incubators and competent professors have always attracted postgraduate students. The department has Milk Analytical Laboratory, undergraduate and postgraduate laboratories.

Departmental Projects Completed / On-going: Livestock Production Management

1	Efficacy of artificial neural network for milk Production in	On-going		
	Jaffrabadi buffaloes	Co-PI:- Dr.M.D.Odedra		
2	Efficacy of deep learning met architecture for	On-going		
	identification of Gir cattle	Co PIs:- Dr.M.D.Odedra		
3	Assessment of hygienic milk production practices adopted	Completed		
	by dairy farmers for quality milk production	Co PIs:- Dr.Krishna Gamit		

Awards/ Medals Received by the Faculty: Livestock Production Management

- ✓ Boy's hostels of veterinary college Junagadh- Gokulesh and Govardhan secured second and third rank among all the hostels of J.A.U., Junagadh campus during clean hostel competition
- ✓ Research paper of Dr. M. D. Odedra has secured first position for the paper entitled "Environmental effects on first lactation traits in Jaffarabadi buffaloes" in online paper presentation competition organized by COVSAH,J.A.U.,Junagadh on 30-May 2020.

List of Research Publication and Popular article: Livestock Production Management

Pata, B.A., **Odedra, M.D.**, Savsani, H.H., Ahlawat, A.R., Patbandha, T.K. and Odedara, A.B., 2019. Breeding, calf and health management practices opted by buffalo owners in Junagadh and Porbandar districts of Gujarat: A comparative study. *J. Anim. Res*, 8(3), pp.2426-2435.

Savalia, K.B., Ahlawat, A.R., **Gamit, V.V.**, Parikh, S.S. and Verma, A.D., 2019. Recently recognized indigenous cattle breeds of India: A review. *International Journal of Current Microbiology and Applied Sciences*, 8(12), pp.161-168.

Ahlawat, A.R., **Odedra, M.D**. and Dongre, V.B., 2020. Breeding Guidelines to Reduce Genetic Disorders in Dogs. *Biotica Research Today*, 2(9), pp.886-888.

Photographs of Laboratories

U. G. Laboratory









Contact Detail:

Dr. M. D. Odedra M.V.Sc., Ph.D., LPM Associate Professor and Head Mobile No. 9574839225

E. mail- <u>drmdodedra72@gmail.com</u>

Dist.: Junagadh, Gujarat

Courses offered at $UG\ /PG/Polytechnic$:

UG Course

	New Syllabus as per VCI (MSVE- 2016)					
Sr. no.		Course Title Credits Year				
1		Livestock Production Management	4 + 2 = 6	First		
		Old Syllabus as per VCI		,		
Sr. no.	Course no.	Course Title	Credits	Semester		
1	VMD-512	Zoo/Wild animal, Breeding, Nutrition, Management, and Health care	1+1=2	IX		
2	VMD-513	Pet animal Breeding, Management, Nutrition and Health care	1+1=2	IX		

P.G/Ph. D Courses:

Sr. no.	Course no.	Course Title	Credits
1	LPM-601	Cattle and Buffalo Production and Management	2+1
2	LPM-602	Sheep and Goat Production and management	2+1
3	LPM-603	Swine Production and Management	1+1
4	LPM-604	Laboratory animal Production and Management	1+1
5	LPM-605	Shelter Management	1+1
6	LPM-606	Principles of environment hygiene and waste	2+0
		management	
7	LPM-607	Climatology and animal production	1+0
8	LPM-608	Poultry farm and hatchery management	2+1
9	LPM-609	Farm animal behaviour	1+0
10	LPM-610	Integrated Livestock Farming system	2+1
11	LPM-611	Equine production and management	1+1
12	LPM-612	Wild life management and conservation	2+0
13	LPM-613	Livestock business management	1+1
14	LPM-691	Master's Seminar	0+1

LPM-699	Master's Research	20
LPM-701	Advances in cattle and buffalo production and	3+0
	management	
LPM-702	Advances in sheep and goat production and	2+0
	management	
LPM-703	Advances in swine production and management	2+1
LPM-704	Advances in Laboratory animal production and	1+0
	management	
LPM-705	Advances in poultry production and t	2+1
LPM-706	Advances in Environmental management	1+1
LPM-707	Advances in equine management	2+0
LPM-791	Doctoral Seminar-I	0+1
LPM-792	Doctoral Seminar-II	0+1
LPM-799	Doctoral Research	45
	LPM-701 LPM-702 LPM-703 LPM-704 LPM-705 LPM-706 LPM-707 LPM-791 LPM-792	LPM-701 Advances in cattle and buffalo production and management LPM-702 Advances in sheep and goat production and management LPM-703 Advances in swine production and management LPM-704 Advances in Laboratory animal production and management LPM-705 Advances in poultry production and t LPM-706 Advances in Environmental management LPM-707 Advances in equine management LPM-791 Doctoral Seminar-II LPM-792 Doctoral Seminar-II

13. LIVESTOCK PRODUCTS TECHNOLOGY

Faculty Profile-

Sr. No	Name	Designation	Qualification	Email	Pho	Joining Year	Experie	Publica tion
140					ne	rear	nce	uon
٩	Dr. G.P.	Associate	gpsabapara@	9879469	199	Ph.D.(27	44
`	Sabapara	Professor &	gmail.com	255	4	Livestock		
		Head				Productio		
						n		
						Manage		
						ment)		
5	Dr. A. S.	Assistant	dr.ajaypatelve	9725291	201	M.V.Sc.	6	21
`	Patel	Professor	t2012@gmail.	550	6	(Livestoc		
			com			k		
						Products		
						Technolo		
						gy)		
3	Dr. A.R.	Assistant	akshaybariya	9586852	201	M.V.Sc.	4	15
	Bariya	Professor	196@gmail.c	486	6	(Livestoc		
			om			k		

			Products	
			Technolo	
			gy)	

About Department

Department of Livestock Products Technology has been working in the area of teaching, research and extension education since establishment of College of Vet.Sc. & A.H., JAU, JUNAGADH. Currently department is active in teaching of the U.G. students in the subject of livestock products technology with three different courses namely (1) Milk and Milk Products Technology, (2) Abbatoir Practices and Animal Products Technology and (3) Meat Science. Additionally arranging the visit of students to milk and meat processing plants is also carried out to impart the practical knowledge about various activities carried out there. Department is having facility for chemical and microbial analysis of milk sample, adulteration testing of milk as well as equipment are available for milk products preparation for research purpose. Different meat and egg processing and testing equipment are also available and use to prepare various meats and egg products for demonstration and research purpose.

Research Area

- 9. Value addition in animal based products
- 2. Food quality analysis of animal based products
- 3. Food authentication
- Y. Anti-Oxidants applications in animal based products
- U. Shelf life evaluation and application of preservation techniques in animal based products
- 9. Application of various packaging techniques in animal based products

Research project

Depart	tmental Projects Completed				
Sr. No	Name	Duration	Funding agency	Budgat	PI/CoPI
٩	Detection of common adulterants in milk sold (open and branded) in and around the Junagadh.	2013-2014		-	PI – Shekhar Badhe Co-PI:- Sagar Chand
5	Incorporation of Cucurbita pepo (pumpkin) pulp for the preparation of value added flavoured buffalo milk	2016-2018		<u></u>	PI:- Dr. Ajay S. Patel Co PIs:- Dr. Akshay R. Bariya, Dr. Sanjay N. Ghodasara, Dr. Jignesh A. Chavda
	Phenotypic and Molecular characterization of extended-spectrum β-lactamase (ESBL) producing	2017-2018			PI:- Dr. Akshay R. Bariya Co PIs:- Dr. Ajay S. Patel, Dr. Sanjay

Escherichia coli from	N. Ghodasara, Dr.
poultry in Junagadh, Gujarat	B.B. Javia and Dr.
	D.B. Barad

Achivements

Sr. No.	Name of Faculty	Award	Year
1	Dr. G. P. Sabapara	Maheshwar Mishra Award for best Practical research	2019
2	Dr. A.S. Patel	Young Scientist Award	2020

Research Paper

1. Patel, A. S., Bariya, A. R., Ghodasara, S. N., Chavda, J. A., & Patil, S. S. (2020). Total carotene content and quality characteristics of pumpkin flavoured buffalo milk. *Heliyon*, 6(7), e04509.

Photographs of Laboratories



Dairy Technology Laboratory



Slaughtering unit/ Handling Room



Meat Technology Lab

Contect us

Dr. G.P. Sabapara

M.V.Sc., Ph.D., Livestock Production Management

Associate Professor and Head

Mobile No. 9879469255,

Email: gpsabapara@gmail.com

Courses offered by the Department (optional/additional information)

UG Programme

Sr.No.	Course offered	Credits
1	Livestock Products Technology	2+1
	Theory	
	Unit:1 (Milk and Milk Products technology)	
	Unit:2 (Wool Science)	
	Unit:3 (Abattoir Practices and Animal By-products	
	Technology)	
	Unit:4 (Meat Science)	
	Practical	
	Unit:1 (Milk and Milk Products technology)	
	Unit:2 (Wool Science)	
	Unit:3 (Abattoir Practices and Animal By-products	
	Technology)	
	Unit:4 (Meat Science)	

PG Programme

Sr.no	Code	Course	Credit
٩	LPT601	Fresh meat technology	9+9
ર	LPT602	Meat processing, packaging, quality control and marketing	2+9
3	LPT603	Poultry and fish products technology	2+9
8	LPT604	Egg and egg products technology	9+9
૫	LPT605	Abattoir and Poultry Processing Plant Practice	9+9
S	LPT606	Slaughter house by products technology	2 +૧
9	LPT607	Processing and marketing of wool	2+9
۷	LPT608	Market Milk Processing and Dairy Plant Practice	2+9
٤	LPT609	Quality Control of Milk and Milk Products	9+9

90	LPT610	Technology of Milk Products	2+9
૧૧	LPT611	Biotechnology of Food of Animal Origin	9+9
૧૨	LPT612	In-plant training (non-credit)	O+5
93	LPT691	Master Seminar	9+0
૧૪	LPT699	Master Research	50

PhD Programme

Sr. No.	Course No.	Title of Course	Credit Hours
1	LPT 701	ADVANCES IN ABATTOIR PRACTICES AND	2+1
		ANIMAL BYPRODUCTS UTILIZATION	
2	LPT 702	ADVANCES IN FRESH AND PROCESSED MEAT	3+1
2	LI 1 702	PRODUCTS TECHNOLOGY	5⊤1
3	LPT 703	ADVANCES IN POULTRY PRODUCTS	2+1
3	LP1 /03	TECHNOLOGY	2+1
4	LPT 704	ADVANCES IN MILK AND MILK PRODUCTS	2 . 1
4	LP1 /04	TECHNOLOGY	3+1
5	LPT 705	ADVANCES IN QUALITY CONTROL OF	2.0
3	LP1 /05	LIVESTOCK PRODUCTS	2+0
-	LPT 706	BIOTECHNOLOGICAL TECHNIQUES AND	1 . 1
6	LP1 /06	PROCESSES IN ANIMAL PRODUCTS	1+1
7	LPT 791	DOCTORAL SEMINAR I	1+0
8	LPT 792	DOCTORAL SEMINAR II	1+0
9	LPT 799	DOCTORAL RESEARCH	45

14. LIVESTOCK FARM COMPLEX

Faculty Profile

Sr · N o.	Name of Faculty	Designati on	E-Mail Id	Mobile Number	Joini ng Year	Qualifica tion	Experie nce (Yr.)	Publica tion (No. of Researc h Paper)
1	Dr. K.	Professor	k_ravikala60@y	9898029	1984	Ph.D.	36	36
	Ravikala	and Head	ahoo.co.in	811				
2	Dr.	Associate	drddgarg@gmai	8780765	2012	Ph.D.	12	26
	Deendayal	Professor	1.com	258				
3	Dr. S. B.	Assistant	sbbhatt@jau.in	9737674	2015	Ph.D.	6	20

	Bhatt	Professor		033				
4	Dr. D. G. Vaghamas hi	Assistant Professor	dgvaghamashi@ gmail.com	9510402 088	2016	M.Sc.	4.5	04
5	Dr. J. R. Damor	Assistant Professor	damor.jayendra @gmail.com	9879231 636	2016	M.Sc.	4.5	03

About Department

As per norms of VCI Department of LFC is functional from the year 2014 to facilitate Undergraduate practical teaching. Consequently layout of LFC as per the requirement of new VCI is submitted and approved. New LFC construction is initiated in the year 2015 with the layout of 4.27 crores from the State Govt. The total land holding of LFC is 13.7 Hec. It is first in the country fulfilling the VCI norms and housing all the native breeds of Saurashtra region.

Objectives:

To train UG students in the following aspects

- Housing, feeding and breeding management of Dairy Animals, Sheep &Goat.
- Management of Poultry & Avian species.
- Rearing of Rabbits and Management of Pack Animals.
- To inculcate entrepreneurial skills for UG students under ETP Programme on Broiler and Egg production.
- Fodder production.
- Preservation of feed and fodder.
- Labour management and Record keeping.
- To impart facilities for PG experiments.
- To provide guidance/services to Livestock keepers.

Different Units of LFC:

Dairy Unit: Different categories of Gir Cattle and Jaffrabadi Buffaloes are maintained.

Sheep/Goat Unit: It includes sheep breeds of Patanwadi, Marwari and Duma of Saurashtra region. Goat unit is comprised of Surti, Marwari, and Zalawadi breeds.

Poultry Unit: Rearing of Color Broilers and Layer stock include White leghorn, RIR, Kadaknath and indigenous breeds. Aviary includes Duck, Goose, Turkey and Guinea fowl.

Rabbit Unit: Rabbits are maintained under two housing systems as Deep litter and Cage system. Breeds as New Zealand White, Grey, Dutch are maintained.

Pack Animal Unit: Two horses and two camels native of Saurashtra region are maintained.

Fodder Production Unit: To supply the daily requirement of green fodder to Livestock Cultivation of common fodder crops like Maize, Jowar, oat, Lucerne, Bullet Napier, Zinzivo Grass, Moringa and Sunflower and their preservation is carried out.

Sr. No.	Name of Unit	Herd/Flock Strength
1	Dairy Unit	07
2	Sheep & Goat Unit	80
3	Pack Animal Unit	04
4	Poultry Unit	327
5	Rabbit Unit	70

6	Fodder Unit	10
0	(Cultivable Land in Hec.)	10

Experiential Learning Unit (ELU):

As per VCI course curriculum, Entrepreneurial Training Programme course is offered to undergraduate students of B.V.Sc. & A. H. to inculcate entrepreneurial skills. Two poultry units as Brooder-cum-Grower house and Aviary units (153.36 sq. m. each) were constructed with ICAR development grant of 36 Lakhs in the year 2013-14. Brooder-cum-Grower house is utilized for rearing chicks from day old to growing stage. The aviary unit is utilized to maintain different Poultry species for undergraduate teaching.

Details of ELU

Year	Number of broiler batches reared	Number of layer batches reared	No. of Students Benefitted
2014-15	1 (500 Chicks)	1 (150 Chicks)	27
2015-16	2 (400 Chicks)	-	32
2016-17	1 (200 Chicks)	1 (200 Chicks)	35
2017-18	1 (300 chicks)	1 (200 Chicks)	28
2018-19	-	-	48
2019-20	-	1 (200 Chicks)	14
2020-21	-	-	04

Media Gallery Photo Gallery

Practical Training of UG students in Poultry & Livestock Farm Practices





Brooding of Colour broiler chicks



Egg collection



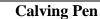








Calf Pen







Fodder Godown

Rabbitary





Sheep & Goat Pen

Poultry-Layer House

Contact us: Address:

Dr. K. Ravikala Professor & Head Livestock Farm Complex College of Veterinary Science & A. H. Junagadh Agricultural University Junagadh-362001

Gujarat.

Office Contact: 0285-2672981 Mobile No. : 9898029811

E-mail Id : k_ravikala60@yahoo.co.in

Courses offered by the Department (optional/additional information)

Under Graduate Programme

Theory and Practical (As per VCI, MSVE, 2016

Sr. No	Course Offer (Practical)	Credit
1	Livestock Farm Practices	0 + 2